

Indian Journal of Chemical Technology Vol. 27, November 2020, pp. 509-514



Synthesis and compositional analysis of co- and ter-polymers of butyl acrylate with vinyl acetate and acrylic acid prepared via emulsion polymerization

Maromi Roy¹, Madhabi Bhattacharjee¹, Anjana Dhar¹, Bikash Baishya² & Dhruba J. Haloi*¹

¹Bodoland University, Kokrajhar, Assam 783 370, India ²Centre of Bio-Medical Research (*CBMR*), Lucknow 226 014, India E-mail: dhruba2k3@gmail.com

Received 12 June 2019; accepted 2 November 2020

This investigation reports the synthesis and characterization of copolymers and ter-polymers of butyl acrylate (BA) prepared via emulsion polymerization. Vinyl acetate (VAc) has been used for the synthesis of copolymer and VAc along with acrylic acid (AA) for the synthesis of ter-polymerswith BA. The polymerizations have been carried out at 70°C for 30 minutes at 470 rpm using two different thermal initiators, ammonium persulfate (APS) and potassium persulfate (KPS) and an emulsifier sodium dodecyl sulfate (SDS). Attempts have also been made to prepare co- and ter-polymers of BAwith varying amounts of monomers. The prepared copolymers has been calculated gravimetrically. UV-Vis analyses. The percentage of conversion of monomers to polymer has been calculated gravimetrically. UV-Visible analysis has been used to confirm the preparation of transparent lattices. Furthermore, the incorporation of monomers in the co- and terpolymers are confirmed by FT-IR and ¹H NMR analyses. The molar compositions of the prepared polymers are determined by ¹H NMR analysis comparing the areas under the characteristics ¹H NMR peaks of the repeating units.

Keywords: Copolymer, Emulsion, Terpolymer, Butyl acrylate, Emulsion polymerization

Emulsion is a liquid-liquid colloidal system where the finely divided droplets are dispersed in a liquid¹. Emulsion polymerization is a complex process in which the radicals are added into the heterogeneous systems formed by water, monomers, emulsifiers, initiator etc. The initiator used in this process is soluble in the aqueous phase.The polymer chain grows inside the micelle formed by the emulsifier used for emulsification².

In the last few decades, emulsion polymerization is growing up as one of the important methodologies for the synthesis of polymers for wide varieties applications³. This versatile and flexible of polymerization technique offers us a greener and more convenient route to prepare materials for wide range of applications⁴. Moreover, the wide applications are resulted from their waterborne nature e.g., poly vinyl acetate (PVAc) and vinyl acetate/acrylic copolymer eco-friendly being capable latexes are for waterborne^{5,6}. Copolymers of VAc have extensive applications such as in adhesives, carpet backing, exterior and interior paints, and adhesives for clay coatings on paper etc^7 . They also have some unique properties such as excellent mechanical and water resistance properties, which allows them to

use even in aqueous phase⁸. Even acrylic based pressure-sensitive adhesives are obtained by using water as a solvent, which can adhere strongly to solid surfaces upon implication of light contact pressure in short contact time⁹. Moreover, latex form of the copolymers of VAc and acrylates are found to be eminent components of both interior as well as exterior paints¹⁰⁻¹². Also, ter-polymers of VAc have broad applications such as re-moisturable, water soluble packaging etc¹³. Ter-polymer films of methyl methacrylate/styrene/acrylonitrile were found to be water permeable¹⁴.

Many works have been put forward on the syntheses and characterization of copolymers and ter-polymers with different properties for various applications. N. Shinde and his co-workers synthesized polymer using isopropenyl acetate (IPA), BA and methyl methacrylate as monomers and studied their behaviour using FT-IR and GPC analysis¹⁵. H. Berber and his co-workers prepared water-based VAc-co-BA lattices by using semi-continuous emulsion polymerization technique in presence of oligomeric-NMA¹⁶. C. F. Jasso-Gastinel and his co-workers synthesized copolymer of Styrene with BA by using same polymerization technique.

The formation of copolymer was confirmed by FT-IR, ¹H-NMR and other physical techniques¹⁷. Yilmaz and his co-workers prepared a few acrylic based copolymers via RAFT mini-emulsion polymerization process and characterized their functional behavior with different physical techniques mostly FT-IR, GPC, ¹H NMR and ¹³C NMR¹⁸. L. Yang and his co-workers prepared three kinds of ter-polymers which contain N-phenylmaleimide via emulsion polymerization and investigated the mechanical and rheological behaviour of poly (vinyl chloride) blended with the terpolymers¹⁹.

In our investigation, the synthesis and characterization of copolymers of BA with VAc and its ter-polymers with VAc and AA are reported. Two different thermal initiators APS and KPS and the surfactant SDS were used. All the reactions were carried out at 70°C and at an intermediate stirring speed 470 rpm. The purified polymers were further characterized by GPC, FT-IR, NMR, and UV analyses.

Experimental Section

Materials

Vinyl acetate (VAc) (99%, SRL, India), Butyl acylate (BA) (99%, Aldrich, USA) and Acrylic Acid (AA) (99%, Loba, India) were used as monomers. Ammonium persulfate (APS) (98%, Merck, India) and potassium persulfate (KPS) (98%, Avra Synthesis Pvt., India) were used as initiators. Sodium lauryl (dodecyl) sulfate (SDS) (99%, SRL, India) was used as surfactants. Distilled water was used as a solvent. Other chemicals- Acetone (\geq 99%, EMPLURA, India), Tetrahydrofuran (THF) (99.5%, Rankem, India) and Acetic acid glacial (\geq 99%, Emplura, India) were used in different purposes.

Synthesis of (butyl acrylate-co-vinyl acetate) and (butyl acrylate-co-vinyl acetate-co-acrylicacid)

In a typical co-polymerization or ter-polymerization reaction, distilled water (5g, 0.27 mol) and the surfactant SDS (0.1g, 0.35 mmol) were taken in a dry Schlenk tube equipped with a stirrer, a magnetic bar and a rubber septum. The mixture was stirred for 15 min, and then varying composition of BA/VAc or BA/VAc/AA (total 2g) was injected to the Schlenk tube. After 15 min of stirring, APS (0.02g, 0.08 mmol) was then added and allowed to stir for 1 hour. The Schlenk tube was then sealed and nitrogen gas was passed through the mixture for 20 min to expel out the dissolved oxygen in it. The reaction tube was then placed in the preheated oil bath and polymerization was carried out at 70°C for 30 min at 470 rpm. The aliquot was taken out at the end of the polymerization and the conversion was determined gravimetrically. Similar approach was adopted for the second initiator KPS (0.02g, 0.07 mmol) with the same composition.

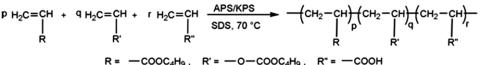
The prepared latex was then coagulated by acetic acid, washed thoroughly with distilled water and was then filtered. The residual polymer was then dissolved in THF, re-precipitated from water, filtered and dried over oven at 60°C to get the pure polymer Thus, the obtained purified polymers were used for GPC, FTIR and NMR analyses. Same procedure was used for the ter-polymerization of BA with VAc and AA.

Characterization

UV-Visible spectra of the purified copolymers and ter-polymers were recorded in the wavelength range of 200-1000 nm on UV-Visible Spectrophotometer. ¹H NMR spectra of the synthesized polymer samples were recorded on 400 MHz Bruker NMR spectrometer using CDCl₃ as a solvent. FT-IR spectra of purified samples were also obtained as a thin film on KBr plate in the region of 400 to 4000 cm⁻¹ and recorded with a Perkin Elmer FT-IR spectrometer. Size Exclusion Chromatography (SEC) was carried out in an Agilent GPC system with configuration comprises of a 50 µL manual sampler, Isocratic pump and 1260 infinity II refractive index (RI) detector. The analysis was performed at room temperature and THF was used as an eluent at a flow rate of 1mL/min in the analysis.

Results and Discussion

In emulsion polymerization, VAc was used for the synthesis of copolymer with BA and VAc along with AA was used for the synthesis of ter-polymers (Scheme 1). The reaction was carried at 70°C for



Scheme 1 — Emulsion ter-polymerization of butyl acrylate/vinyl acetate/acrylic acid.

30 min with 470 rpm. The initiators APS and KPS with the surfactant SDS was used in emulsion polymerization for the synthesis of copolymer and ter-polymer latices. The copolymerization results are summarized in Table 1 and Table 2. The monomer conversion for the copolymerization was determined gravimetrically. In most cases, the conversion of monomers was found to be more than 90 %. The transparency of the prepared lattices was studied by UV-Visible spectroscopy. Fig. 1 shows the UV-Vis spectra of copolymers of BA/VAc. All the prepared latexes were found to be stable even after few weeks and stable, indicating that there was no macroscopic phase separation and no formation of large amounts of homopolymer. Sparidans *et* al. also reported the same kind of findings in their study of copolymers of styrene with methyl acrylate andBA²⁰. In Fig. 1(a), absorbance versus wavelength for BA:VAc (0.0117:0.0056) curve shifts towards higher wavelength in comparison to BA:VAc (0.0078:0.0113) (Fig.1(b)). This shows that with the increase in BA content the particle size increases and curve shows bathochromic shift or red shift.

The incorporation of the monomers was also confirmed by the ¹H NMR spectrum. Fig. 2(a) and 2(b) showed the ¹H NMR spectra of poly(BA-co-

	Co-polymerization sing initiators APS time = 30 min, s	and KPS, copoly	
Run and	Composition	Composition	Conversion
Sample	of BA	of VAc	
No.	(mol)	(mol)	%
A-1	0.0117	0.0056	87
A-2	0.0078	0.0113	97
A-3	0.0039	0.0170	98
K-1	0.0117	0.0056	88
K-2	0.0078	0.0113	94
K-3	0.0039	0.0170	86
*A refers to AP	S and K refers to l	KPS	

	APS and KPS a	zation of BA, VA as initiators cope peed = 470 rpm	olymerization tir	
Run and	Composition of	Composition of	Composition of	Conversion
Sample No.	BA (mol)	VAc (mol)	AA (mol)	(%)
A-4	0.0117	0.0048	0.0015	93
A-5	0.0117	0.0035	0.0028	97
A-6	0.0117	0.0022	0.0041	99
K-4	0.0117	0.0046	0.0014	94
K-5	0.0117	0.0035	0.0028	97
K-6	0.0117	0.0023	0.0042	99
*A refers to Al	PS and K refers	to KPS		

VAc) and poly(BA-co-VAc-co-AA) respectively. The ¹H NMR spectroscopy shown in Fig. 2(a) and 2(b) indicate the presence of monomers in the final copolymers and ter-polymers respectively which allows the quantitative determination of the amount of incorporated second monomer unit (Table 3 and Table 4). In Fig. 2 (a), the signals at $\delta = 0.95$ ppm and $\delta = 1.99$ ppm were attributed to the protons of – CH_3 (a) and $-CH_3$ (g) of BA and VAc respectively. Signals at $\delta = 1.39$ and 1.61 ppm was assigned to the protons of -CH₂- (b) and -CH₂- (c) respectively which corresponds to main chain backbone of BA. In case of VAc, signals at $\delta = 1.50$ and 1.58ppm was assigned to the protons of -CH2- (f) and -CH2-(i) respectively which corresponds to main chain backbone of VAc. Signals at $\delta = 4.0$ ppm attributed to the -O-CH₂- (d) protons of pendant BA group. Signal at $\delta = 1.92$ ppm and 5.03 ppm to the backbone proton of -CH- (e) and -CH- (h) of BA and VAc respectively. In Fig. 2(b), the signal at $\delta = 0.94$ and 1.97 ppm was attributed to the protons of-CH₃ (a) and–CH₃(f) of BA and VAc respectively. Signals at δ

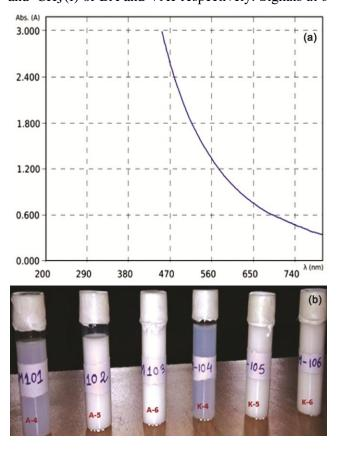


Fig. 1(a-b) — (a) UV-Visible spectrum of latex of copolymer [0.0117/0.0056, BA/VAc] (A-1)&(b) UV-Visible spectrum of latex of copolymer [0.0078/0.0113, BA/VAc] (A-2).

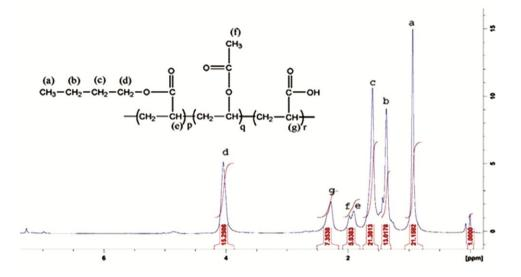


Fig. 2(a-b) — (a) ¹H NMR spectrum of Poly (BA-VAc) (A-1) & (b) ¹H NMR spectrum of Poly (BA-VAc-AA) (A-4).

Sample	Conversion	Composition in feed		Composition in copolymer [#]	
Number	(mol %)		(mol%)		(mol %)
		BA	VAc	BA	VAc
*A-1	87	67.6	32.4	75.6	24.4
A-2	97	40.8	59.2	72.7	27.3
A-3	98	18.6	81.4	8.1	91.9

[#]Calculated by ¹H NMR

Table 4 — Calculated monomer compositions in ter-polymer by ¹H NMR

Sample	Conversion	Composition in feed (mol%)		Composition in copolymer [#] (mol %)			
Number	(mol %)						
		BA	VAc	AA	BA	VAc	AA
*A-4	93	65	26.7	8.3	62.8	6.9	30.3
A-5	97	65	19.4	15.6	62.3	9.4	28.3
A-6	99	65	12.2	22.8	57.1	36.7	6.2

[#]Calculated by ¹H NMR

=1.37, 1.60 and 4.04 ppm were assigned to the protons of $-CH_2$ - (b), $-CH_2$ - (c) and $-O-CH_2$ - (d) of BA respectively. Signal at δ =1.90 and 2.28 ppm corresponding to the backbone protons of -CH- (e) and -CH- (g) of BA and AA respectively. In table 3 and table 4 the percentage of molar composition of different monomers in feeds as well as in the prepared copolymers and ter-polymer is shown. The monomer composition in the prepared copolymer and terpolymer were determined by ¹H NMR spectroscopy by the following equation:

$$F_{BA} = \frac{A_{BA}}{A_{BA} + A_{VAc} + A_{AA}} \times 100 \%$$

where

- A_{BA} = the integrated peak area for one proton in poly(butyl acrylate) unit.
- A_{VAc} = the integrated peak area for one proton in poly(vinyl acetate) unit.
- A_{AA} =the integrated peak area for one proton in poly(acrylic acid)unit.

The formation of copolymer was confirmed by FT-IR spectroscopic analysis. A shift in the C-O-C asymmetric stretching vibration of BA and -CH₃ symmetric stretching vibrations of VAc were observed at 1242 cm⁻¹ and 2850 cm⁻¹ respectively in the FTIR spectra of copolymer of BA and Vac

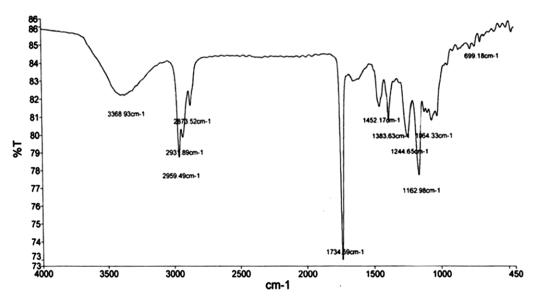


Fig. 3 — FT-IR spectrum of poly (BA-VAc) (A-1).

(Fig. 3). Similarly, the shift in >C=O symmetric stretching vibration of BA and VAc was observed at 1738 cm⁻¹ and a shift in the trans -CH wag bending vibration was observed at 946 cm⁻¹ in the FTIR spectra of copolymer which confirms the successful preparation of copolymer of BA with VAc. The results confirm that all monomers had participated in the emulsion polymerization reaction.

The synthesized copolymers were purified and analysed by GPC to know their molecular weight. The number average molecular weights of the copolymers were found to be very high with high PDIs. However, uni-modal GPC traces of the copolymers indicated that the prepared copolymers were free from homopolymers.

Conclusion

Colloidal lattices of co-polymer (BA-*co*-VAc) and ter-polymer (BA-*co*-VAc-*co*-AA) of BA were prepared successfully by using free radical emulsion polymerization. To initiate the co-polymerization reaction, two types of thermal initiators APS and KPS were used. All the prepared latexes are found to be stable even after few weeks. The prepared latexes are nearly transparent as evident by UV-Visible analysis. In the UV-Visible plot of absorbance versus wavelength, a shift towards higher wavelength is observed due to the increase in BA content in the copolymer.¹H NMR analysis is carried out to know the copolymer and ter-polymer composition via the calculations of areas under the characteristic peaks of the different repeating units present in the copolymer and ter-polymer. FTIR analysis confirmed the successful incorporation of co-monomer in the copolymer composition. GPC analysis shows a unimodel GPC traces which indicates the successful preparation of co-polymer free from homo-polymers of individual monomers units.

Acknowledgement

The financial support from Science and Engineering Research Board (DST-SERB) (Grant no ECR/2015/000075), Government of India, is greatly appreciated.

References

- Pastoriza-Gallego M J, Losada-Barreiro S & Bravo-Diaz C, J Phys Org Chem, 25 (11) (2012) 908.
- 2 Hasirci V, Yilgor P, Endogan T, Eke G & Hasirci N, *Comprehensive Biomaterials*, 1 (2011).
- 3 Pakdel A S, Behbahani M R, Saeb M R, Khonakdar H A, Abedini H & Moghri M, J Vinyl Addit Technol, 21 (2014) 157.
- 4 Anderson C D & Daniels E S, *Emulsion Polymerization and Latex Application*, 14, (Smithers Rapra Press, United Kingdom), 2003.
- 5 Sarac A, Elgin C & Sen P Y, Polymer science: Research Advances, Practical applications and Educational aspects, Turkey, 2016.
- 6 Liu X, Fan X D, Tang M F &Nie Y, Int J Mol Sci, 9 (2008) 342.
- 7 Asua J M, J Polym Sci Part A: Polym Chem, 42 (2004) 1025.
- 8 Zhang Y, Pang B, Yang S, Fang W, Yang S, Yuan T Q & Sun R C, *Mater*, 11 (2018) 89.
- 9 Reddy V S, Siddaramaiah & Rao K C, Adv Polym Sci Technol, 6 (2016) 13.

- 10 Erbil H Y, Vinyl Acetate Emulsion Polymerization and Copolymerization with Acrylic Monomers, (CRC Press, Boca Raton London New York Washington D.C.), 2000.
- 11 Palma M S A, Indian J ChemTechnol, 14 (2007) 515.
- 12 Sood A, Indian J ChemTechnol, 17 (2019) 34.
- 13 Raval A, Shah P &Giri R, Int J Adv Res Innov Ideas Educ, 2 (2016) 2905.
- 14 Pathak V, Saxena H, Agarwal A & Bhardwaj K, Orient J Chem, 25 (2009) 847.
- 15 Badran A S, Ayoub M M H, Abd El-Ghaffar M A, Naser H E & Abd El-Hakim A A, *J EurPolym*, 33 (1997) 537.

- 16 Berber H, Sara A & Yıldırım H S, Polym Bull, 66 (2011) 881.
- 17 Jasso-Gastinel C F, Lopez-UretaL C, Gonzalez-Ortiz L J, Reyes-Gonzalez I, Lopez Dellamary F A & Manero-Brito O, *J ApplPolym Sci*, 103 (2006) 3964.
- 18 Yilmaz O, Ozkan C K, Yilmaz C N, Yorgancioglu A, Ozgunay H & Karavana H A, *AIP Conf Proceed*, 1918 (2017) 020006.
- 19 Yang L, Liu G, Sun D, Wang W, Gao J, Zhang L & R Zin, J Vinyl Addit Technol, 8 (2) (2002) 151.
- 20 Sparidans R W, Claessens H A, Doremaele G H & Van Herk A M, *J Chromatogr*, 508 (1990) 319.