Indian Journal of Natural Products and Resources Vol. 8(1), March 2017, pp. 18-31

Phytochemical and ethnopharmacological overview of endangered Homalomena aromatica Schott: An aromatic medicinal herb of Northeast India

Mechuselie Kehie^{1,4,*}, Pelesakuo Kehie^{2,4} and Neli Lokho Pfoze³

¹Post Graduate Department of Environmental Science, Patkai Christian College (Autonomous), Chumukedima, Seithekema,

Dimapur-797103, Nagaland, India

²Department of Chemistry, North-Eastern Hill University, Shillong-793022, Meghalaya, India

³NERCORMP-Tirap, Khonsa, Tirap District- 792130, Arunachal Pradesh, India

⁴Sustainable Development Research Centre, Kohima-797001, Nagaland, India

Received 18 March 2016; Revised 30 December 2016

Northeast India falls under the Indo-Burma mega biodiversity hotspot and is considered one of the richest repositories of aromatic and medicinal plants in the World. The region is also known for its rich ethnic diversity comprising about 130 major tribes and 300 sub-tribes or groups. Each ethnic tribal community utilizes wide varieties of plant species as food and medicine. However, of late, this rich plant diversity of the region has been threatened mainly due to ever increasing pressure of anthropogenic interferences including large scale *jhuming* and unsustainable collection of forest resources from its natural habitats. *Homalomena aromatica* Schott.is one such aromatic medicinal herb found in this region. The rhizomes are known to possess medicinal properties like antiinflammatory, analgesic, antidepressant, antiseptic, sedative, antispasmodic, treating joint pain, and skin infections. The rhizomes contain an essential oil having mainly sesquiterpenoids group that is used for blending of most oriental perfume. It has a high demand in perfumery and cosmetic industries. The spent material after oil extraction is largely used in *Dhup* manufacturing. However, despite its importance, conservation of this herb is one of the major challenges confronting the region. Large-scale indiscriminate collection directly from its natural habitat has endangered this species. This review presents a comprehensive overview of ethnomedicinal uses and phytochemical composition of the essential oil of *H. aromatica*. It also highlights the economic potential and future research directions towards conservation and utilization of *H. aromatica*.

Keywords: Essential oil, Homalomena aromatica, Rhizome, Sugandhmantri.

IPC code; Int. cl. (2015.01)- A61K 36/00, A61K 36/888

Introduction

The Northeastern region of India comprises of eight states namely Arunachal Pradesh, Assam, Mizoram, Manipur, Meghalaya, Nagaland, Tripura, and Sikkim. The total geographical area of the region is 2,62,230 km² and lies between 21° 34′ N to 29° 50′ N latitude and 87° 32′ E to 97° 52′ E longitudes¹. The entire region falls under the Indo-Burma mega biodiversity hotspot and is considered one of the richest repositories of aromatic and medicinal plants in the World. It has the richest plant diversity ¹. The immense variety of the climatic, edaphic, and altitudinal variation in Northeastern India has resulted in a great range of ecological habitats². About 50 % of the total 17,500 flowering plants hail from this region, and 40 % of

them are endemic³. Due to its high biodiversity and rich traditional knowledge, this region has been a priority for leading conservation agencies of the world⁴. The region is also known for its rich ethnic diversity comprising about 130 major tribes and 300 sub-tribes or groups⁵. Each ethnic tribal community utilizes wide varieties of plant species as food and medicine⁶. However, of late, this rich plant diversity of the region has been threatened mainly due to ever increasing pressure of anthropogenic interferences including large scale *jhuming* and unsustainable collection of forest resources from its natural habitats.

Homalomena aromatica Schott. is a terrestrial, evergreen, perennial, aromatic medicinal herb belonging to the $_{family}$ Araceae (Plate 1). It can grow up to a height of 40-45cm with short and erect stem. The leaves are 20-35 cm long and 15-25 cm broad with long petioles and sheathing below. Leaf blades are ovate, often cordate or sagittate. The flowers are

^{*}Correspondent author

Email: kehie10@gmail.com



Plate 1-Homalomena aromatica Schott.

unisexual lacking perianth, ovaries partially 2-4 loculed, ovules many, parietal, stigma sessile, each ovary usually with a single, clavatest aminode, anther cell short, synandria of 2-4 fused stamens, anthers attached basally, filaments short, stout, locules dehiscing extrorsely by splits^{7,8}. The dry rhizomes of H. aromatica are known in trade as 'Sugandhmantri'. The rhizomes are known to possess medicinal properties like antidepressant, analgesic, antiseptic, antiinflammatory, sedative, antispasmodic, treating joint pain, and skin infections^{6,9-12}. The rhizome contains an essential oil containing mainly the sesquiterpenoids group and is used for blending of most oriental perfume. The essential oil has a high demand in perfumery and cosmetic industries. After extraction of the essential oil, spent material is widely used in Dhup manufacturing. However, despite its importance, conservation of this herb is one of the major challenges confronting the region as this herb is being exploited as a forest product without conservation and or cultivation measures. More than 400 MT of dry rhizomes are collected from Barak Valley of Assam and other parts of the region every year and are transported outside the state, mainly to Kannauj, Kanpur, Delhi, Kolkata, and Mumbai^{8,13}. Indiscriminate large-scale collection of H. aromatica directly from its natural habitat has endangered this herb^{10,14}. The continued unabated indiscriminate

collection might lead to the extinction of this unique and valuable species from its place of origin.

A comprehensive overview of ethnomedicinal uses, pharmacological applications, and phytochemical constituents of essential oil of *H. aromatic* along with future research directions towards conservation and utilization has been highlighted in this review. This is perhaps the first review on *H. aromatica* Schott.

Geographical prevalence

H. aromatica is a rhizomatous perennial herb and its distribution is restricted to Guangxi and Southern Yunnan region of China to Bangladesh through Northeast India. Laos and Northern Myanmar to Vietnam through Northern Thailand¹⁵. There are about 140 species occurring in the tropical Asia and South America, of which 23 species are confined to South Asian region, 6 species are distributed within Indian boundaries, and 2 species are exclusively distributed in Northeast India (H. aromatica Schott. and H. rubescens Roxb.)8. Majority of the species occur in South East Asia, which may probably be the centre of origin of the genus¹⁶. In Northeast India, it is found in the lower altitudes of Assam, Arunachal Pradesh, Nagaland, Mizoram, Manipur, and Tripura^{17,18}. The plant is usually found grown in hill slopes and foothill areas covered by forests and other vegetation with 40-60 % shade. It is best suited in sandy and sandy loam to clay loam with rich organic matter and acidic soil with pH ranging from 4.9-5.5. The plant is a sub-tropical species and grows best in warm and humid climate with annual rainfall ranging from 2000-3000 mm.

Ethnomedicinal uses of H. aromatica

Plants are important part of our everyday diet; their constituents and nutritional value have been used in the amelioration of various ailments. The traditional ethnomedical knowledge has been passed on from generation to generation through trial and error method. World Health Organization has shown great interest in documenting the use of medicinal plants from tribes in different parts of the world¹⁹. Traditional herbal medicine is an important component of primary health care system in developing countries like India. They are considered to be safe, effective and inexpensive, for which there is a global trend for the revival of traditional herbal medicine²⁰. Many tribes in Northeast India use H. aromatica as remedial agent for a wide spectrum of treatments (Table 1). Traditionally, the leaves and rhizomes of this plant are used as a paste in joint-

	Table 1—Ethnomedicinal uses and biological activities of <i>H. aromatica</i>						
		E	Ethnomedicinal uses of	of H. aromatica			
S. No	Io Plant parts Traditional uses				References		
1	Leaves and rhizomes	Joint-pains, sk jaundice, stor	12				
2	Petiole	Used in curry as condiment for the pleasant scent			15		
3	Rhizome	Mosquito repellent			16, 21		
4	Rhizome	Injuries, fract intestinal para stomach disea	24				
5	Whole plant	Muscle weakn	ess, rheumatism		23		
6	Rhizome	Asthma			11		
7	Rhizome	Treatment of liver diseases		25			
8	Rhizome	Perfumery and	1 cosmetic		10		
	Rhizome	Rhizome paste	e is given in stomach	ailments.	20		
Biological activities of H. aromatica							
S. No	Functional properties	Plant parts	Solvent extract	Test organism	References		
1	Antifungal activities	Rhizome	Hydrodistilled	Curvularia pallescens Aspergillus niger Fusarium graminearum.	9		
2	Insecticidal activity	Rhizome	Hydrodistilled	Odontotermes obesus Rhamb	9		
3	Hepatoprotective activities	Rhizome	Absolute alcohol	Rats	25		
4	Antifungal activities	Rhizome	Hydrodistilled	Trichophyton rubrum, Trichophyton mentagrophytes, Microsporum fulvum, Microsporum gypseum, Trichosporon beigelii Candida albicans	6		
5	Ulcero protective activities	Rhizome	Ethanol	Wistar rat	26		
6	Antioxidant activity	Roots	Ethanol		15		
7	Larvicidal activity	Rhizome	Ethanol	Aedes aegypti	22		

pains and skin infections: the aroma of the rhizomes is traditionally used for treating common cold of infants. Its rhizome serves as a good source of nutrition and is used for treating stomach problem, jaundice, stomach pain, diarrhoea, and asthma 8,12,20 . Petiole of the plant is also used in curry as condiment for the pleasant scent by the people of this region¹⁵. Its rhizomes are aromatic stimulant; found to possess high larvicidal activity against mosquito; and have blackflies repellent properties^{16,21,22}. The extract of the whole plant is also used in treating muscle weakness and rheumatisms²³. The herb is also used as blood purifier, cure for allergic eruption, treatment of boils in ear, in curing deafness, treatment for dandruffs, and healing of wounds in women after child birth⁸. The rhizomes are also used in Chinese medicine for myriad treatments viz., injuries, fractures, joint and muscle pains, stomach pains, lumbago, intestinal parasites, liver, kidney etc.In Vietnamese folk medicine, the rhizomes are used as a tonic drug, an

antiinflammatory agent, and also for the treatment of stomach diseases²⁴. Though ethnomedicinal uses of *H. aromatica* have been reported by various workers, due to the existence of diverse cultures with varied traditional knowledge, proper documentation with reference to each ethnic group might unearth new findings. Hence, proper documentation for conservation of indigenous knowledge is extremely important in drug discovery. In addition, phytochemical and pharmacological studies should be carried out to support and validate the folkloric use of this plant.

Pharmacological studies

Biological activity

The therapeutic potential of *H. aromatica* oils is due to their aromatic stimulant and high antimicrobial property (Table 1). The essential oil has been reported to have antifungal activity against *Curvularia pallescens*, it was found to be highly effective in

controlling the mycelial growth of Aspergillus niger and Fusarium graminearum, and was also highly toxic against white termite (Odontotermes obesus Rhamb.)⁹. More recently, antifungal activity against dermatophytes and yeasts has also been reported for the use of H. aromatica essential oil for curing various skin ailments by ethnic people. The essential oil showed high antimicrobial activity against Trichophyton mentagrophytes, T. rubrum, Microsporum gypseum, M. fulvum, Candida albicans, and *Trichosporon beigelii*⁶. Though traditionally, the rhizome is known to possess medicinal properties for liver diseases, but hepatoprotective activities of H. aromatica oil in acute and chronic animal models have been reported recently²⁵. More in-depth investigations are required to fully provide scientific evidence for its use in human. Similarly, a study has reported the ulcero protective property in H. aromatica extract when tested in animal models²⁶. Essential oil of *H. aromatica* is known to possess a wide spectrum of medicinal properties and most of these are based on traditional knowledge. However, validations are required to provide scientific substantial evidences so as to fully exploit H. aromatica in pharmaceutical industries. Most of the reports used crude extract for bioactivity study, therefore, more investigations are needed to separate and isolate compounds with respect to their biological activity.

Antioxidant activity

Essential oils possessing antioxidant activity are of great interest because they may preserve foods from the toxic effects of oxidants²⁷. In a study, it was observed that the *H. aromatica* root extract exhibited high antioxidant activity indicating a possible use as an alternative to the synthetic antioxidants available in the market¹⁵. A thorough evaluation of antioxidant activity of *H. aromatica* and their mechanism of action would be of great benefit.

Phytochemical composition of the essential oil

The rhizomes of *H. aromatica* are rich source of essential oil extensively used in pharmacological applications, perfumery and cosmetic industries. Sesquiterpenoids are the main components in the rhizome oil. A consolidated list of phytochemical constituents identified in *H. aromatica* is presented in Table 2. In addition, IUPAC name, molecular formula, molecular weight, element analytical calculation and their chemical structures were

calculated and drawn using Chembiodraw (Fig. 1). The earliest study on the chemical analysis of essential oil reported the presence of 36 constituents in H. aromatica oil; the major compounds were found to be linalool (49.9 %), α -cadinene (23.2 %), terpenolene (4.5 limonene (4.3 %). %), dihydrocuminaldehyde (4.2 %), camphene (3.8 %), linally acetate (2.2 %) and α -pinene (1.1 %)²⁹. In another study, about 37 compounds were reported where linalool (71.2 %) was the major constituents while the other components such as terpene-4-ol (4.6 %), linally acetate (3.3 %), δ -3-carene (1.3 %), α terpineol (1.2 %) were present in lower percentages¹⁷. In addition, several sesquiterpene alcohols namely 1β , 4β , 7α -trihydroxyeudesmane, homalomenol A, and homalomenol B. oplopanone. oplodiol and bullatantriol have been reported from the roots of H. $aromatica^{24}$. These structures were elucidated by spectroscopic investigations and chemical transformations. Consequently, HPLC and GC-MS analysis of H. aromatica rhizome oil showed the presence of 39 components accounting for 96.9% of the total essential oil: the major component was identified as linalool (62.1 %), followed by terpinen-4-ol (17.2 %), α -terpineol (2.4 %), γ -terpinene (1.9 %), α -cadinol (1.5 %), geraniol (1.4 %), nerol (1.4 %), α -terpinene (1.0 %), spatulenol (1.0 %) and T-cadinol (1.0 %). Comparing the percentage in either type of analysis, a higher percentage (87.5 %) was obtained in HPLC studies as compared to GC⁹. Similarly, in a study on H. aromatica collected from Bangladesh was investigated, linalool (69.5 %), 4-terpineol (7.6)%). 2-furanethanol-5-ethenvItetrahydro- α , α -5-trimethyl (5.7 %), α -methyl- α -(4-methyl-3pentenyl}- oriranemethanol (5.3 %) and 3, 7-octadiene-2,6-diol-2, 6-dimethyl (2.8 %), α-cadinol (2.7 %), and 1, 2-dimethylbenzene (1.0 %) were reported as the main compounds in this essential oil³¹. Similarly, about 30 compounds from rhizome oil accounting for 88.7 % of the oil were determined by GC/MS^{16} . More recently, the yield of the oil in rhizome has been reported to be 0.64 % on dry weight basis with linalool (58.3 %), terpinen-4-ol (16.7 %), α -terpineol (1.8 %). α -eadinol (1.7 %), spathulenol (1.5 %), and cryptone (1.4 %) as the main compounds. In another study, about 55 chemical constituents were reported from the rhizomes, of which T-muurolol (5.32 %), viridiflorol (3.69 %), α -selinene (2.19 %), M-cymene (2.19 %) and γ -Muurolene (1.81 %) were identified and reported for

G M	Table 2—Phyto	ochemical constituent of essential oil in leaves and		I. aromatica ^c	
S. No.	Compound Name	IUPAC Name	Molecular	Molecular	Anal. calculated for
			formula	weight	element (%)
1.	Linalool	(R)-3,7-dimethylocta-1,6-dien-3-ol	$C_{10}H_{18}O$	154.2	C=77.87, H=11.76, O=10.37
2.	α –cadinene	(1S,4aR,8aR)-1-isopropyl-4,7-dimethyl- 1,2,4a,5,6,8a-hexahydronaphthalene	$C_{15}H_{24}$	204.35	C=88.16, H=11.84
3.	Terpenolene	1-methyl-4-(propan-2-ylidene)cyclohex-1-ene	C ₁₀ H ₁₆	136.23	C=88.16, H=11.84
4.	Limonene	(S)-1-methyl-4-(prop-1-en-2-yl)cyclohex-1-ene	$C_{10}H_{16}$	133.23	C=88.16, H=11.84
5.	Dihydrocuminaldehyde	2,5-dihydroxy-4-isopropylbenzaldehyde	$C_{10}H_{12}O_3$	180.20	C=66.65, H=6.71, O=26.64
6.	Camphene	(1R,4S)-2,2-dimethyl-3- methylenebicyclo[2.2.1]heptane	$C_{10}H_{16}$	136.23	C=88.16, H=11.84
7.	Linalyl acetate	(R)-3,7-dimethylocta-1,6-dien-3-yl acetate	$\mathrm{C}_{12}\mathrm{H}_{20}\mathrm{O}_2$	196.29	C=73.43, H=10.27, O=16.30
8.	α -pinene	(1R,5R)-2,6,6-trimethylbicyclo[3.1.1]hept-2-ene	C10H16	136.23	C=88.16, H=11.84
9.	Terpine-4-ol	(R)-1-isopropyl-4-methylcyclohex-3-enol	$C_{10}H_{18}O$	154.25	C=77.87, H=11.76, O=10.37
10.	1β, 4β, 7α-	(1R,4S,4aR,6S,8aR)-6-isopropyl-4,8a-	C15H28O3	256.38	C=70.27, H=11.01,
10.	trihydroxyeudesmane	dimethyldecahydronaphthalene-1,4,6-triol	$C_{15} \Pi_{28} O_3$	230.38	O=18.72
11			C II	126.22	
11.	γ -terpinene	1-isopropyl-4-methylcyclohexa-1,4-diene	$C_{10}H_{16}$	136.23	C=88.16, H=11.84
12.	α-cadinol	(1R,4S,4aR,8aR)-4-isopropyl-1,6-dimethyl- 1,2,3,4,4a,7,8,8a-octahydronaphthalen-1-ol	$C_{15}H_{26}O$	222.37	C=81.02, H=11.79, O=7.20
13.	Homalomenol A	(1R,3aR,4R,7S,7aR)-3a,7-dimethyl-1-(2- methylprop-1-en-1-yl)octahydro-1H-indene-4,7-diol	$C_{15}H_{26}O_2$	238.37	C=75.58, H=10.99, O=13.42
14.	Oplopanone	1-((1S,3aR,4R,7S,7aS)-4-hydroxy-7-isopropyl-4-		238.37	C=75.58, H=10.99,
14.	Opiopanone	methyloctahydro-1H-inden-1-yl)ethanone	$C_{15}\Pi_{26}O_2$	238.37	O=13.42
15.	Oplodiol	(1S,4R,4aR,8aR)-7-isopropyl-1,4a-dimethyl- 1,2,3,4,4a,5,8,8a-octahydronaphthalene-1,4-diol	$C_{15}H_{26}O_2$	238.37	C=75.58, H=10.99, O=13.42
16.	Bullatantriol	(1S,3aR,4R,7S,7aR)-1-(tert-butyl)-3a,7- dimethyloctahydro-1H-indene-4,7-diol	$C_{15}H_{28}O_2$	240.38	C=74.95, H=11,74, O=13.31
17.	α-terpineol	2-(4-methylcyclohex-3-en-1-yl)propan-2-ol	$\mathrm{C_{10}H_{18}O}$	154.25	C=77.87, H=11.76, O=10.37
18.	Nerol	(Z)-3,7-dimethylocta-2,6-dien-1-ol	$C_{10}H_{18}O$	154.25	C=77.87, H=11.76, O=10.37
19.	α -Terpinene	1-isopropyl-4-methylcyclohexa-1,3-diene	C10H16	136.23	C=88.16, H=11.84
20.	Spatulenol	(1aR,4aR,7S,7aR,7bR)-1,1,7-trimethyl-4-	$C_{10}H_{16}$ $C_{15}H_{24}O$	220.35	C=81.76, H=10.98, O=7.26
20.	Spatulellol	methylenedecahydro-1H-cyclopropa[e]azulen-7-ol	01511240	220.33	e 61.70, 11 10.90, 0 7.20
21.	T-cadinol	(1S,4S,4aR,8aR)-4-isopropyl-1,6-dimethyl- 1,2,3,4,4a,7,8,8a-octahydronaphthalen-1-ol	$\mathrm{C_{15}H_{26}O}$	222.37	C=81.02, H=11.79, O=7.20
22.	4-terpineol	(R)-1-isopropyl-4-methylcyclohex-3-enol	$\mathrm{C_{10}H_{18}O}$	154.25	C=77.87, H=11.76, O=10.37
23.	α-methyl-α-(4-methyl- 3-pentenyl}-	6-methyl-2-(oxiran-2-yl)hept-5-en-2-ol	$C_{10}H_{18}O_2$	170.25	C=70.55, H=10.66, O=18.80
	oriranemethanol				
24.	7-octadiene-2,6-diol-2, 6-dimcthyl	(E)-2,6-dimethylocta-3,7-diene-2,6-diol	$C_{10}H_{18}O_2$	170.25	C=70.55, H=10.66, O=18.80
25.	1, 2-dimethylbenzene	o-xylene	C_8H_{10}	106.16	C=90.51, H=9.49
23. 26.	Cryptone	(S)-4-isopropylcyclohex-2-enone	$C_{9}H_{14}O$	138.21	C=78.21, H=10.21,
27.	δ –cadinene	(1S,8aR)-1-isopropyl-4,7-dimethyl-1,2,3,5,6,8a-	$C_{15}H_{24}$	204.35	O=11.58 C=88.16, H=11.84
28.	T-muurolol	hexahydronaphthalene (1S,4S,4aR,8aS)-4-isopropyl-1,6-dimethyl-	C ₁₅ H ₂₆ O	222.37	C=81.02, H=11.79, O=7.20
29.	Viridiflorol	1,2,3,4,4a,7,8,8a-octahydronaphthalen-1-ol (1aR,4S,4aS,7R,7aS,7bS)-1,1,4,7-	C ₁₅ H ₂₆ O	222.37	C=81.02, H=11.79, O=7.20
•		tetramethyldecahydro-1H-cyclopropa[e]azulen-4-ol	a		G 00 10 10
30.	M-cymene	m-cymene	$C_{10}H_{14}$	134.22	C=89.49, H=10.51
31.	γ -Muurolene	(1S,4aS,8aR)-1-isopropyl-7-methyl-4-methylene- 1,2,3,4,4a,5,6,8a-octahydronaphthalene	$C_{15}H_{24}$	204.35	C=88.16, H=11.84
32.	cis-linalool oxide	2-((2R,5S)-5-methyl-5-vinyltetrahydrofuran-2-	$C_{10}H_{18}O_2$	170.25	C=70.55, H=10.66,
		yl)propan-2-ol			O=18.80
					(Contd.)

	Table O Die (aste			. 6.9.16.	17.24.29.30 (C (1)
C M-		emical constituent of essential oil in leaves and rhiz			
S. No.	Compound Name	IUPAC Name	Molecular	Molecular	Anal. calculated for
			formula	weight	element (%)
33.	trans-linalool oxide	2-((2S,5R)-5-methyl-5-vinyltetrahydrofuran-2- yl)propan-2-ol	$C_{10}H_{18}O_2$	170.25	C=70.55, H=10.66, O=18.80
34.	cis-p-menth-2-en,1-ol	(1S,4S)-4-isopropyl-1-methylcyclohex-2-enol	$C_{10}H_{18}O$	154.25	C=77.87, H=11.76, O=10.37
35.	<i>trans</i> -p-menth-2-en,1-ol	(1R,4S)-4-isopropyl-1-methylcyclohex-2-enol	$\mathrm{C_{10}H_{18}O}$	154.25	C=77.87, H=11.76, O=10.37
36.	p-menth-2-en-1-ol	4-isopropyl-1-methylcyclohex-2-enol	$\mathrm{C_{10}H_{18}O}$	154.25	C=77.87, H=11.76,
37.	p-cymen-8-ol	2-(p-tolyl)propan-2-ol	C ₁₀ H ₁₄ O	150.22	O=10.37 C=79.96, H=9.39, O=10.65
38.	Cuminaldehyde	4-isopropylbenzaldehyde	$C_{10}H_{12}O$	148.20	C=81.04, H=8.16, O=10.80
39.	Carvone	(R)-2-methyl-5-(prop-1-en-2-yl)cyclohex-2-enone	$C_{10}H_{14}O$	150.22	C=79.96, H=9.39, O=10.65
40.	Car-3-en-2-one	(1S,6R)-3,7,7-trimethylbicyclo[4.1.0]hept-3-en-2-one	$C_{10}H_{14}O$	150.22	C=79.96, H=9.39, O=10.65
41.	Piperitone	(R)-6-isopropyl-3-methylcyclohex-2-enone	$C_{10}H_{16}O$	152.23	C=78.90, H=10.59,
	•				O=16.51
42.	β-caryophyllene	(1R,9S,E)-4,11,11-trimethyl-8- methylenebicyclo[7.2.0]undec-4-ene	$C_{15}H_{24}$	204.35	C=88.16, H=11.84
43.	α-humulene	(1E,4E,8E)-2,6,6,9-tetramethylcycloundeca-1,4,8-triend	eC ₁₅ H ₂₄	204.35	C=88.16, H=11.84
44.	allo-aromadendrene	(1aR,4aS,7R,7aR,7bS)-1,1,7-trimethyl-4- methylenedecahydro-1H-cyclopropa[e]azulene	$C_{15}H_{24}$	204.35	C=88.16, H=11.84
45.	α-muurolene	(1S,4aS,8aR)-1-isopropyl-4,7-dimethyl- 1,2,4a,5,6,8a-hexahydronaphthalene	$C_{15}H_{24}$	204.35	C=88.16, H=11.84
46.	α-calacorene	(S)-1-isopropyl-4,7-dimethyl-1,2- dihydronaphthalene	$C_{15}H_{20}$	200.32	C=89.94, H=10.06
47.	Ledol	(1aR,4R,4aS,7R,7aS,7bS)-1,1,4,7-tetramethy-	$\mathrm{C_{15}H_{26}O}$	222.37	C=81.02, H=11.79, O=7.20
48.	Humulene epoxide II	ldecahydro-1H-cyclopropa[e]azulen-4-ol (1R,3E,7E,11S)-1,5,5,8-tetramethyl-12-	$C_{15}H_{24}O$	220.35	C=81.76, H=10.98, O=7.26
49.	<i>epi</i> -α-cadinol	oxabicyclo[9.1.0]dodeca-3,7-diene (1R,4R)-4-isopropyl-1,6-dimethyl-	$C_{15}H_{26}O$	222.37	C=81.02, H=11.79, O=7.20
50.	Hexadecanoic acid	1,2,3,4,4a,7,8,8a-octahydronaphthalen-1-ol tetradecanoic acid	$C_{14}H_{28}O_2$	228.37	C=73.63, H=12.36, O=14.04
51.	α -thujene	(1R,5R)-5-isopropyl-2-methylbicyclo[3.1.0]hex-2-ene	$C_{10}H_{16}$	136.23	C=88.16, H=11.84
52.	Sabinene	(1R,5R)-1-isopropyl-4- methylenebicyclo[3.1.0]hexane	$C_{10}H_{16}$	136.23	C=88.16, H=11.84
53.	β-pinene	(1R,5R)-6,6-dimethyl-2- methylenebicyclo[3.1.1]heptane	$C_{10}H_{16}$	136.23	C=88.16, H=11.84
54.	Myrcene	3,7-dimethylocta-1,6-diene	C10H18	138.25	C=86.88, H=13.12
	5				
55.	α -phellandrene	(R)-5-isopropyl-2-methylcyclohexa-1,3-diene	$C_{10}H_{16}$	136.23	C=88.16, H=11.84
56.	δ-3-carene	(1S,6R)-3,7,7-trimethylbicyclo[4.1.0]hept-3-ene	$C_{10}H_{16}$	136.23	C=88.16, H=11.84
57.	<i>p</i> -cymene	p-cymene	$C_{10}H_{14}$	134.22	C=89.49, H=10.51
58.	β -phellandrene	(R)-3-isopropyl-6-methylenecyclohex-1-ene	$C_{10}H_{16}$	136.23	C=88.16, H=11.84
59.	(z)-β-Ocimene	(Z)-3,7-dimethylocta-1,3,6-triene	$C_{10}H_{16}$	136.23	C=88.16, H=11.84
60.	(E)- β-Ocimene	(E)-3-ethyl-7-methylocta-1,3,6-triene	$C_{11}H_{18}$	150.26	C=87.93, H=12.07
61.	Terpinolene	1-methyl-4-(propan-2-ylidene)cyclohex-1-ene	$C_{10}H_{16}$	136.23	C=88.16, H=11.84
62.	Eucarvone	(2Z,4Z)-2,6,6-trimethylcycloocta-2,4-dienone	$C_{11}H_{16}O$	164.24	C=80.44, H=9.82, O=9.74
63.	Geraniol	(E)-3,7-dimethylocta-2,6-dien-1-ol	$C_{10}H_{18}O$	154.25	C=77.87, H=11.76, O=10.37
64.	Phellandral	(S)-4-isopropylcyclohex-1-enecarbaldehyde	$C_{10}H_{16}O$	152.23	C=78.90, H=10.59, O=10.51
65.	Cuminol	(4-isopropylphenyl)methanol	C ₁₀ H ₁₄ O	150.22	C=79.96, H=9.39, O=10.65
65. 66.	Neryl acetate	(Z)-3,7-dimethylocta-2,6-dien-1-yl acetate	$C_{10}H_{14}O$ $C_{12}H_{20}O_2$	196.29	C=73.43, H=10.27,
67.	α-selinene	(2R,4aR,8aR)-4a,8-dimethyl-2-(prop-1-en-2-yl)- 1,2,3,4,4a,5,6,8a-octahydronaphthalene	$C_{15}H_{24}$	204.35	O=16.30 C=88.16, H=11.84
68.	Caryophyllene oxide	(1S,5R,7R,11R)-7,12,12-trimethyl-2-methylene- 6-oxatricyclo[9.2.0.05,7]tridecane	$\mathrm{C_{16}H_{26}O}$	234.38	C=81.99, H=11.18, O=6.83
60	a Taminalara		CILO	154.25	C-77.97 H-11.76 O-10.27
69. 70	α -Terpinolene	(S)-2-(4-methylcyclohex-3-en-1-yl)propan-2-ol	$C_{10}H_{18}O$	154.25	C=77.87, H=11.76, O=10.37
70.	α -Terpene	1-isopropyl-4-methylcyclohexa-1,3-diene	$C_{10}H_{16}$	136.23	C=88.16, H=11.84
71.	γ-cadinene	(1R,4aS,8aS)-1-isopropyl-7-methyl-4-methylene- 1,2,3,4,4a,5,6,8a-octahydronaphthalene	$-C_{15}H_{24}$	204.35	C=88.16, H=11.84

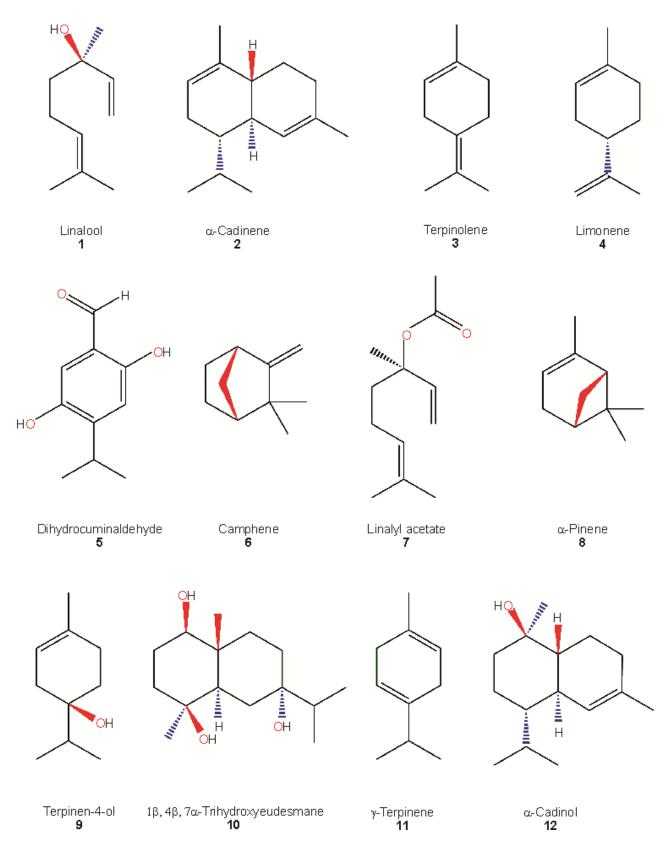


Fig. 1-Chemical structures of different phytochemical constituents in Homalomena aromatica Schott.

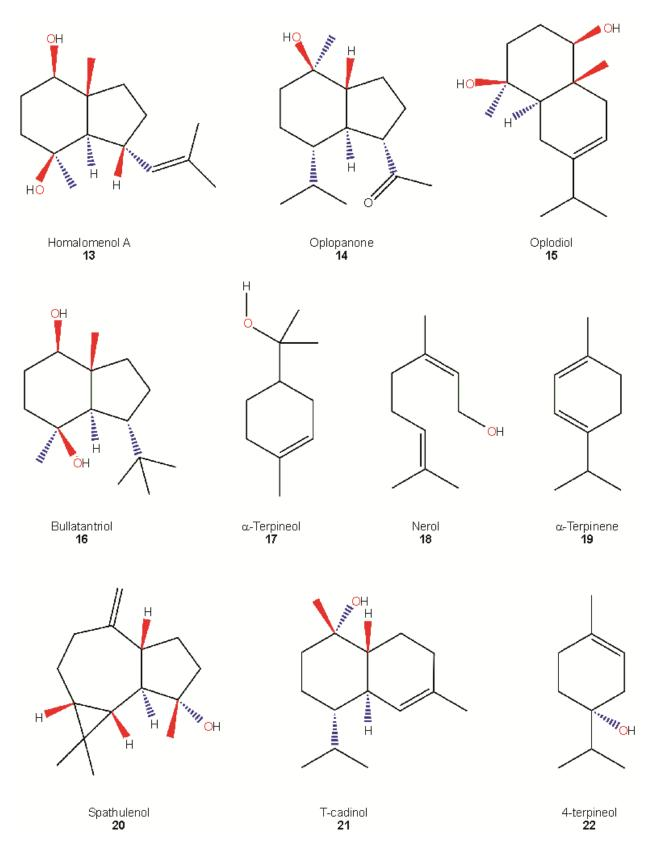


Fig. 1-Chemical structures of different phytochemical constituents in Homalomena aromatica Schott. (Contd.)

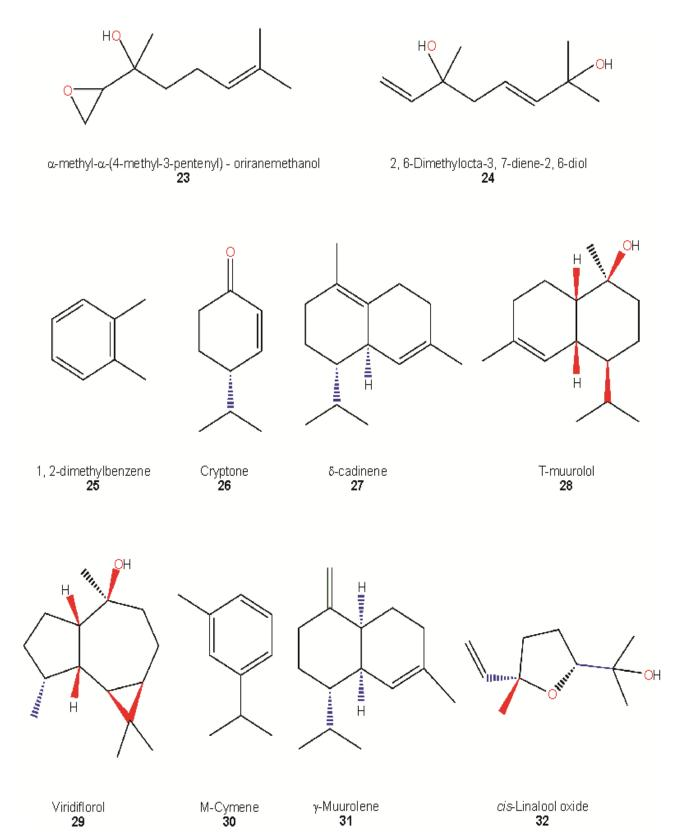


Fig. 1-Chemical structures of different phytochemical constituents in Homalomena aromatica Schott. (Contd.)

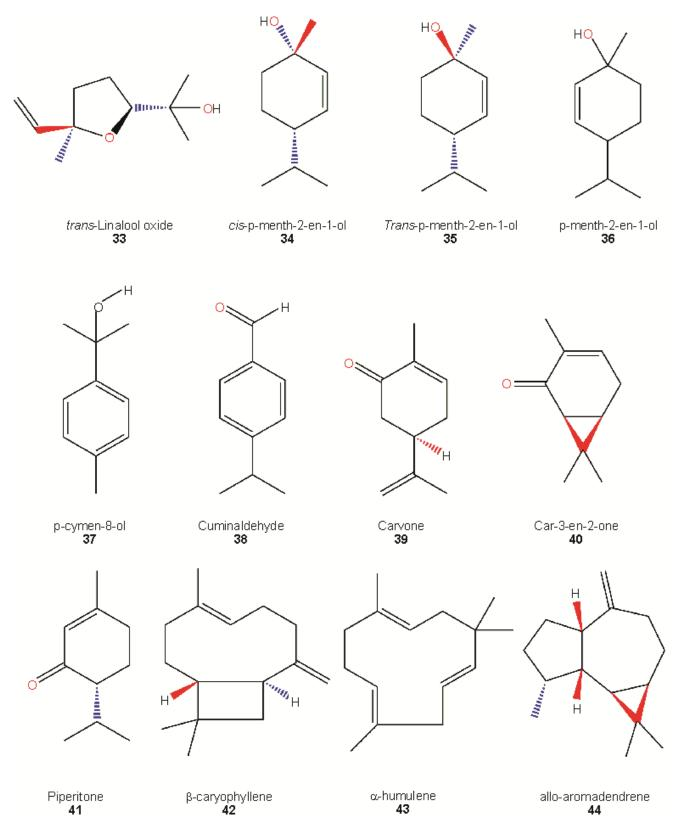


Fig. 1-Chemical structures of different phytochemical constituents in Homalomena aromatica Schott. (Contd.)

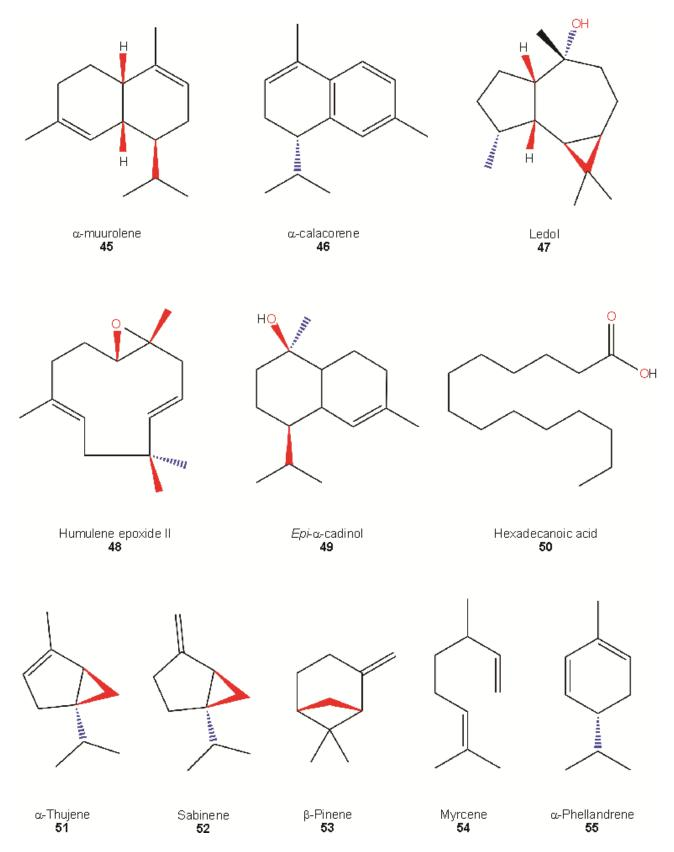


Fig. 1-Chemical structures of different phytochemical constituents in Homalomena aromatica Schott. (Contd.)

KEHIE et al.: OVERVIEW OF ENDANGERED HOMALOMENA AROMATICA SCHOTT

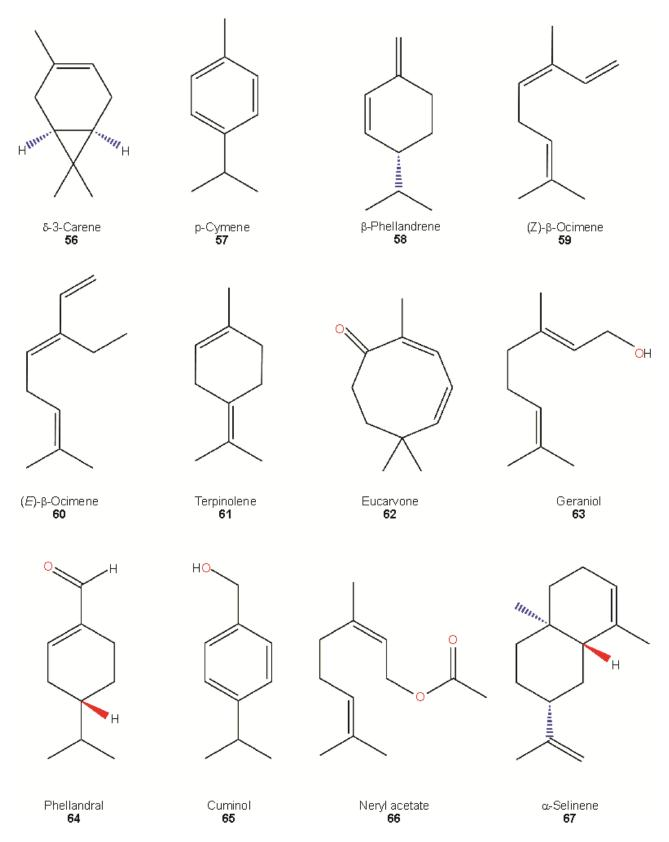


Fig. 1-Chemical structures of different phytochemical constituents in Homalomena aromatica Schott. (Contd.)

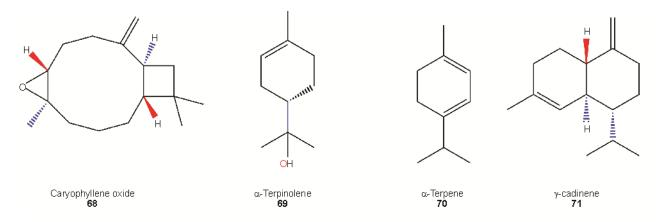


Fig. 1-Chemical structures of different phytochemical constituents in Homalomena aromatica Schott. (Contd.)

the first time. Other major components were identified as linalool (62.5 %), terpene-4-ol (7.08 %), δ -cadinene (5.57 %), α -cadinol (3.71 %), and spatulenol (1.81 %)⁶. In the last few decades, as many as 71 compounds have been identified in Rhizome oil of *H. aromatic* with varying content of major components, however, linalool remain as the most abundant constituent (50-70 %) in *H. aromatica* essential oil. Future research should be directed towards isolation and purification of these compounds coupled with *in vitro* bioactivity assay for possible application.

Conclusion and perspective

Northeast India is home to *H. aromatica*, a potent medicinal and aromatic herb. However, despite its importance, conservation of this herb is one of the major challenges confronting the region. The herb is being overexploited as a forest product without conservation and/or cultivation measures, and therefore, as a result H. aromatica has already endangered¹⁴. Despite become its immense commercial interest, limited studies including traditional knowledge, essential oil composition, and bioactivity studies have been carried out till date^{6-9,11-} ^{18,20-26,29,30}. The agro-climatic condition of Northeast India is highly suitable for the growth and development of this medicinal aromatic herb⁸. Large scale scientific cultivation will reduce collection pressure in the wild habitat and create new windows for entrepreneurial opportunity. Regardless of its endangered status invoking immediate scientific intervention for its conservation and utilization, development of strategies for its conservation and economic utilization remain a challenge till today. More investigations are needed to fully employ and

unearth the potential of this herb. Research priority should be directed towards identification of superior genotype and mass multiplication for large scale cultivation, in-depth research should also focus on phytochemical profiling, pharmacological investigations, molecular profiling so as to excavate bioactive compounds/activities, novel identify superior genotype and production of quality planting material for large scale cultivation. Highly efficient in vitro propagation protocol should be developed to utilize biotechnological tools for conservation and utilization of this endangered herb. The use of scientific cultivation practices, value addition to the products, storage infrastructure, and creation of adequate marketing opportunities can improve the economy of this region, particularly the tribal population. Identification. collection. and maintenance of genetically diverse wild germplasm from Northeast India would be of great importance in the formulation of conservation strategies. Genetic diversity analysis would also provide foundation data for managing H. aromatica germplasm resources, including the construction of a core collection and regional variety distribution and subrogation. It will also help in evaluation of genetic relationships and characterization of other Homalomena spp. Medicinal plants are under the threat of overexploitation and biodiversity depletion. There is an urgent need for their ex situ conservation. Germplasm collection and in vitro conservation of H. aromatica will opens fresh avenues towards conservation, management and sustainable utilization of this overexploited herb for human and livestock health care and to promote conservation and sustainable uses of medicinal plants in and around site of global significance.

Conflict of Interest

The authors declare that they have no conflict of interest.

References

- 1 Mao A A and Hynniewa T M, Floristic diversity of North East India, *J Assam Sci Sco*, 2000, **41**, 255-266.
- 2 Bhutani K K, Herbal wealth of North-East India database and appraisal, National Institute of Pharmaceutical Science and Research, Punjab, 2008, 1-20.
- 3 Mao A A, Hynniewta T M and Sanjappa M, Plant wealth of Northeast India with reference to ethnobotany, *Indian J Tradit Know*, 2009, 4, 21-32.
- 4 Chakraborty R, De R, Devanna N and Sen S, North East India an ethnic storehouse of unexplored medicinal plants, *J Nat Prod Plant Resour*, 2012, **2**,143-152.
- 5 Kala P C, Ethnomedicinal botany of the Apatani in the Eastern Himalaya region of India, *J Ethnobiol Ethnomed*, 2005, **1**, 11.
- 6 Policegoudra R S, Goswami S, Aradhya S M, Chatterjee S, Datta S, Sivaswamy R, *et al.*, Bioactive constituents of *Homalomena aromatica* essential oil and its antifungal activity against dermatophytes and yeasts, *J Mycol Med*, 2012, **22**, 83-87.
- 7 Noltie H J, Flora of Bhutan including a record of plants from Sikkim and Darjeeling, Royal Botanic Garden, Edinburgh, 1994, 3(1), 130-131.
- 8 Khan, T U, Studies on *Homalomena aromatica* Schott an aromatic plant for agrotechnology development, Ph d Thesis, Gauhati University, Guwahati, 2015.
- 9 Singh G, Kapoor I P S, Singh O P, Rao G P, Prasad Y R, Leclercq P A, et al., Studies on essential oils, part 28: Chemical composition, antifungal and insecticidal activities of rhizome volatile oil of *Homalomena aromatica* Schott, *Flavour Frag J*, 2000, **15**, 279–280.
- 10 Raomai S, Kumaria S and Tandon P, *In vitro* propagation of *Homalomena aromatica* Schott., an endangered aromatic medicinal herb of Northeast India, *Physiol Mol Biol Plants*, 2013, **19**, 297-300.
- 11 Khan M H and Yadava P H, Herbal remedies of asthma in Thoubal district of Manipur in Northeast India, *Indian J Nat Prod Resour*, 2010, 1, 80-84.
- 12 Kar K and Borthakur S K, Wild vegetables of Karbi-anglong district, Assam, *Nat Prod Rad*, 2008, **7**, 448–460.
- 13 Ahmed, M, Hand book on Medicinal and Aromatic Plants, Package of Practices, NEDFi, Guwahati, 2005, 33-38.
- 14 Ved D K, Kinhal G A, Haridasan K, Ravikumar K, Ghate U, Sankar R V and Indresha J H, Proceedings of the Workshop on Conservation assessment and management prioritization for the medicinal plants of Arunachal Pradesh, Assam, Meghalaya and Sikkim, FRLHT, Bangalore, 2003, 1–158.

- 15 Barua C C, Talukdar A, Phukan B, Hazarika S, Barua A G and Baishya G, Phytochemical screening and *in vitro* antioxidant activity of ethanolic extract of *Homalomena aromatica* (Araceae) root, *Der Pharmacia Lettre*, 2014, 6, 128-138.
- 16 Rana V S, Pukhrambam M, Singh H B, Verdeguer M and Blazquez M A, Essential oil composition of *Homalomena* aromatica roots, *Indian Perfum*, 2009, 53, 43-45.
- 17 Todorova M, Tho P T T, Ognyanov I and Lawrence B M, The composition of *Homalomena aromatica* Schott oil of Vietnamese origin, *Flav Fragran J*, 1988, **3**, 179-181.
- 18 Kirtikar K R and Basu, B D, Indian Medicinal Plants, Lalit Mohan Basu, Allahabad, 1935, 4, 242.
- 19 Dev S, Ethnotherapeutics and modern drug development: The potential of Ayurveda, *Curr Sci*, 1997, **73**, 909–928.
- 20 Buragohain J, Ethnomedicinal plants used by ethnic communities of Tinsukia District of Assam, India, *Rec Res Sci Technol*, 2011, **3**, 31-42.
- 21 Hazarika S, Dhiman S, Rabha B, Bhola R K and Singh L, Repellent activity of some essential oils against *Simulium* species in India, 2012, **12**, 5.
- 22 Komalamisra N, Trongtokit Y, Rongsriyam Y and Apiwathnasorn C, Screening for larvicidal activity in some Thai plants against four mosquito vector species, *Southeast Asian J Trop Med Public Health*, 2005, **36**(6),1412-22.
- 23 Delang C O, The role of medicinal plants in the provision of health care in Lao PDR, *J Med Plants Res*, 2007, **1**, 50-59.
- 24 Sung T V, Steffan B, Steglich W, Klebe G and Adam G, Sesquiterpenoids from the roots of *Homalomena aromatica*, *Phytochemistry*, 1992, **31**, 3515-3520.
- 25 Dutta B, Lahkar M, Augustine B B and Lihite R J, Hepatoprotective activity of *Tamarind indica* and *Homalomena aromatica* in rats, *Int J Pharm Pharmaceut Sci*, 2013, **2**, 436-438.
- 26 Chandana C B, Anindita T, Anindhya S D, Acheenta G B and Debesh C P, Ulcer protective activity of ethanolic extract of *Homalomena aromatica* Schott. (Araceae) Root, *Adv Tech Biol Med*, 2014, 2, 117.
- 27 Maestri D M, Nepote V, Lamarque A L and Zygadlo J A, in Phytochemistry: Advances in research, natural products as antioxidants, F Imperato, Ed, Research Signopost, Kerala, 2006, 105-135.
- 28 Miguel M G, Antioxidant and anti-inflammatory activities of essential oils: A short review, *Molecules*, 2010, 15, 9252-9287.
- 29 Bahadur R and Gupta G N, The essential oil of Homalomena aromatica Schott., Perfume Essential Oil Rec, 1966, 57, 421-424.
- 30 Chowdhury J U, Yusuf M and Hossain M M, Aromatic plants of Bangladesh: Constituents of rhizomes oil of *Homalomena aromalica*, *Indian Perfum*, 2008, 2, 33-34.