

## Indian Journal of Traditional Knowledge Vol 19(4), October 2020, pp 761-775



# Traditional therapeutic uses of some important medicinal and aromatic plants of the tribal area of Lahaul valley of Himachal Pradesh, India

M Thakur<sup>a</sup>, P K Sharma<sup>\*,b,†</sup>, R K Asrani<sup>c</sup>, R D Patil<sup>c</sup> & H Gautam<sup>c</sup>

<sup>a</sup>College of Horticulture and Forestry (Dr. Y.S. Parmar University of Horticulture and Forestry),

Neri, Hamirpur-177 001, Himachal Pradesh, India

<sup>b</sup>Krishi Vigyan Kendra (CSK HPKV), Bara, Hamirpur-177 044, Himachal Pradesh, India

<sup>c</sup>Department of Veterinary Pathology, COVAS, CSK HPKV, Palampur-176 062, Himachal Pradesh, India

<sup>\*</sup>E-mail: †nibhaa2005@gmail.com

Received 22 June 2019; revised 22 October 2020

Lahaul valley of Himachal Pradesh is inhabited by the tribal communities who believe in *Amchi* system of medicine which is being practiced in this region from a long time. The *Amchi* system of medicine is similar to the Ayurvedic medicine as this system involves the use of plants as the main source of drug or treatment strategy. Considering the importance of this system of medicine, an extensive field work was conducted in 8 different villages of Lahaul valley to explore the information on usage of ethnomedicinal plants by tribal communities and traditional healers. Questionnaire based interviews of 150 informants were conducted. The data generated were analysed using quantitative tools, i.e., use-value (UV), factor informant consensus (F<sub>ic</sub>) and fidelity level (Fl). Information related to 64 plants was collected which possess effectiveness against 35 ailment categories. The maximum number of medicinal plants were recorded from the family Compositae followed by Lamiaceae, Apiaceae and Rosaceae. On the basis of use value, the most important medicinal plants were *Arnebia euchroma*, *Artemisia maritima*, *Asparagus filicinus*, *Picrorhiza kurrooa*, *Podophyllum hexandrum*, *Taraxacum officinale* and *Thymus linearis*. On the basis of factor informant consensus, important ailment categories of this region were related to respiratory and gastrointestinal disorders. This research involves the documentation of medicinal and aromatic plants used by tribal communities and traditional healers of the Lahaul valley. However, further phytochemical and pharmacological research is required for scientific validation of this information so as to determine the efficacy and safety of these ethnomedicinal plants for curing various ailments.

**Keywords:** Amchi system, Ethnomedicinal plants, Factor informant consensus, Fidelity level, Lahaul, Traditional use, Use-value

**IPC Code:** Int. Cl. <sup>20</sup>: B61B 13/10, F02C 7/14, C07K 14/51, E21B 47/047

Lahaul-Spiti district of Himachal Pradesh, India is one of the remote areas situated in North-East part of the state. In Lahaul-Spiti, there are two different mountainous tracts or sub-divisions, i.e., Lahaul and Spiti. Lahaul valley is a mountainous area located between Ladakh and Tibet in the North and the Kullu valley in the South. It is situated on the western side of the district with 6097 km² area. The elevation of Lahaul sub-division varies between 2575 to 6700 m amsl, however, the cultivation occurs only up to 4400 m amsl. Lahaul is accessible through Rohtang pass (3980 m amsl) and the area remains cut off for most part of the year due to heavy snowfall on Rohtang. The district headquarter is situated at Keylong (3400 m amsl).

\*Corresponding author

This valley falls under temperate dry zone of Himachal Pradesh and generally described as the high-altitude cold desert. Precipitation rate is very low in this region and varies from 100 to 700 mm annually. Heavy snowfall (200 to 400 cm<sup>-1</sup>) occurs during winters from November to March. Despite of these extreme climatic conditions, Lahaul valley harbors a valuable medicinal plant wealth being used in traditional system of medicine<sup>1-2</sup>.

The soil of Lahaul valley is sandy to sandy loam in texture. It is chemically neutral and low to medium in fertility. Farmers raise willow (*Salix alba*) and seabuckthorn (*Hippophae* spp.) on field bunds. They also grow medicinal plants like *Saussurea costus* (local name Kuth) and *Inula racemosa* (Manu) in their fields. Inhabitants of Lahaul valley collect important medicinal and aromatic plants like *Picrorhiza kurroa* (Karu), *Aconitum heterophyllum* 

(Patish), Dactylorhiza hatagirea (Panja), Podophyllum hexandrum (Bankakri), Angelica glauca (Chora) and Bunium persicum (Kala zira) from the high-altitude areas for their use in crude drug preparation. Land utilization statistics of Lahaul is shown in Table 1.

Lahaul valley is inhabited by different communities including Lahaulas and Bodhs or Buddhists. These communities have deep faith in the *Amchi* system of medicine. This system of medicine is commonly known as *Sowa-Rigpa* and is one of the indigenous traditional systems of medicine which is being practiced in this region from a long time. The *Amchi* system is one of the most ancient medical traditions and has similarities with Ayurvedic medicine. The local practitioners are named as Larje as they prescribe medicines and treat people<sup>3</sup>.

#### **Materials and Methods**

#### Study area

This study was carried out in Lahaul valley of Himachal Pradesh, India, which is situated between 31°44′57" and 32°59′57"N latitude and 76°46′2" and 78°41′34"E longitude (Fig. 1). On the north, it is bordered by the main Himalayan ranges mainly Baralacha Pass, whereas on the South there is mid Himalayan range or Pir Punjal. On the East, there lies the Kunjum range which differentiates Lahaul from Spiti, while on the West there is the off-shoot of the Pir Punjal range. In the West region of Lahaul valley, the Chenab river flows into Pangi, while in the North-East region, the Yunan river flows into Zanskar. The snow covered peaks, huge glaciers, view of bleak, higher mountain ranges and narrow river valleys are the distinctive features of this valley.

| Table 1 — Land utilization statistic    | Table 1 — Land utilization statistics of Lahaul (ha) |  |  |  |  |  |  |
|---|--|--|--|--|--|--|--|
| Particulars                             | Statistics   |  |  |  |  |  |  |
| Total geographical area                 | 2,01,041   |  |  |  |  |  |  |
| Forests                                 | 1,34,887 (67.09)*                                    |  |  |  |  |  |  |
| Barren and uncultivable land            | 1,557 (0.77)   |  |  |  |  |  |  |
| Cultivable waste land                   | 287 (0.14)   |  |  |  |  |  |  |
| Permanent pastures and other grasslands | 62,079 (30.88)                                       |  |  |  |  |  |  |
| Land under miscellaneous trees          | 51 (0.03)  |  |  |  |  |  |  |
| Fallow land                             | 58 (0.03)  |  |  |  |  |  |  |
| Net sown area                           | 2,122 (1.06)   |  |  |  |  |  |  |
| Area sown more than once                | 121 (0.06)   |  |  |  |  |  |  |
| Total cropped area                      | 2,243 (1.12)   |  |  |  |  |  |  |
|   |  |  |  |  |  |  |  |

\*Values in the parentheses are the percentage of the total geographical area.

### Ethnobotanical survey and collection of data

The field surveys were done in 8 villages of Lahaul valley which are situated at different altitudes such as Tindi (2541 m amsl), Udaipur (2742 m amsl), Trilokinath (2760 m amsl), Tandi (3000 m amsl), Koksar (3200 m amsl), Sissu (3300 m amsl), Keylong (3400 m amsl) and Rhotang Pass (4500 m amsl) during the month of September, 2016 to collect the information pertaining to the traditional usage of medicinal and aromatic plants of these places. To collect the information, interviews and group discussions were conducted among local people as well as traditional healers regarding the indigenous usage of plant species as medicine. A questionnaire was prepared and a total of 150 informants including 52 males and 48 females of the age group varying from 20 to 79 years were interviewed. Prior consent was taken from the participants before their participation in the study. Various aspects were covered under the collection of information including local name of plant species, mode of usage and type of disease treated by the plant species. The voucher specimens along with flowers and fruits were also collected so as to facilitate the identification process. A permanent record was maintained in the herbarium of Institute of Himalayan Bioresource Technology, Palampur, Himachal Pradesh by assigning a field book number to each of the specimen.

# Data analysis

Data analysis was done by using three different quantitative indices viz, use-value (UV), factor informant consensus ( $F_{ic}$ ) and fidelity level (Fl%).

The relative importance of various plants was calculated by determining the use-value<sup>4</sup>, which is a quantitative measure for the relative importance of species known locally.

$$UV = \Sigma U/n$$

where, U is the number of citations for plant species among all informants and n is the total number of informants. Higher use-value of the plant means that there are many use reports for that plant among informants and vice versa.

Plant names and families were validated from the website http://www.theplantlist.org.

The factor informant consensus  $(F_{ic})$  was used to test the homogeneity of knowledge about the usage of medicinal plants among the informants<sup>5</sup>. The  $F_{ic}$  was calculated as

$$F_{ic} = (N_{ur}-N_t)/(N_{ur}-1)$$

where,  $N_{ur}$  is the number of use reports cited by the informants for a particular use category and  $N_t$  is the number of plant species used for a particular use category

by all informants. Low  $F_{ic}$  values depicts that there is no exchange of information among informants about the use of medicinal plants.  $F_{ic}$  values approach one (1) if there is complete exchange of information between informants<sup>6-7</sup>.

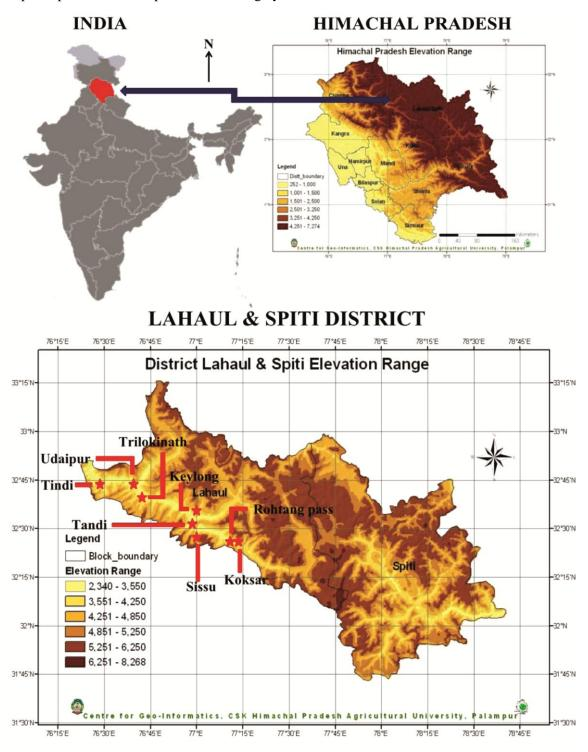


Fig. 1 — Location map of Lahaul district indicating the study sites (Adapted from the Centre for Geo-Informatics, CSK Himachal Pradesh Agricultural University, Palampur)

Fidelity level (Fl%) is used to determine the most preferred or common plant species used in treatment of particular ailment by all the informants<sup>8.</sup> The Fl is calculated as

$$Fl(\%) = N_p/N \times 100$$

where,  $N_p$  is the number of use reports cited for a given plant species for a particular disease category and N is the total number of use reports cited for any given species. Maximum Fl value (100%) is obtained for plants for which all the informants cite same method of using it, whereas minimum Fl value is obtained for plants that are used for different purposes by the informants<sup>8-10</sup>.

### **Results**

#### Characteristics of informants

Out of total 150 informants (52 males and 48 females), 31% female and 33% male informants were among the age group of 40 to 49 years (Fig. 2).

# Floristic characteristics of medicinal plants

In the study area, a total of 64 plant species from 59 genera and 27 families were documented

(Table 2). The maximum number of ethnomedicinal plants was from the family Compositae (16 plants) followed by Lamiaceae (9 plants), Apiaceae (6 plants) and Rosaceae (4 plants). Polygonaceae and Ranunculaceae families contributed 3 plant species each. Families namely Asparagaceae and Crassulaceae contributed 2 plant species each. Remaining families contributed 1 species each (Fig. 3).

# Use-value of medicinal pants

On the basis of use value (UV), various medicinal plants of the study site were found to be the most

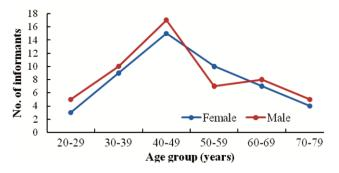


Fig. 2 — Demographic description of the informants

|  |                            |                       | ethnomedicinal plants of Lahaul va  | -                    |                  |   |
|--|----------------------------|-----------------------|---|----------------------|------------------|---|
| Plant name<br>(Voucher No.) and<br>family  | Local<br>name              | Plant<br>part<br>used | Diseases treated  | Total citations (ΣU) | Use-valu<br>(UV) | e Mode of usage   |
| Achillea millefolium<br>L. (PLP 16/17),<br>Compositae  | Chabu,<br>Shugumentog      | AP                    | Carminative (4), tonic (4),<br>stimulant (4), diaphoretic (2),<br>hepatoprotective (5), insect<br>repellent (3); cure toothache (3),<br>cough (5), cold (5) and fever (5).  | 40                   | 0.27             | Decoction of aerial parts is taken.   |
| Aconitum<br>heterophyllum Wall.<br>ex Royle <sup>a,b</sup> (PLP<br>19/37/74),<br>Ranunculaceae | Bonga, Atis,<br>Patis, Boa | Rt                    | Anthelmintic (4); antitode against snake and scorpion bite (3); cure cold (5), cough (5), fever (5), tuberculosis (3), typhoid (2), diarrhea (4), dyspepsia (4), piles (1), abdominal pain (4) and infections of intestine (4). | 44                   | 0.29             | Dried powdered roots (0.5 g for children and 1.0 g for adults) along with honey and lukewarm water or milk are recommended.   |
| Aconitum<br>rotundifolium Kar.<br>& Kir. (PLP 28),<br>Ranunculaceae                            | Bonkar,<br>Pongtha, Vashi  | WP                    | Act as blood purifier (3); treat jaundice (2), fever (5) and joint pain (4).  | 14                   | 0.09             | Juice is extracted from whole plant and is mixed with water in equal ratio and is recommended orally to treat jaundice. Dried root powder (4 to 5 g) is taken with water once a day to cure joint pair and fever. |
| Ajuga bracteosa<br>Wall. ex Benth.<br><sup>a</sup> (PLP 58),<br>Lamiacaeae                     | Karku,<br>Neelkanthi       | Lf                    | Astringent (3), febrifuge (4), purify blood (4), tonic for gastric problems (3); treat cough (3), asthma (2) and malarial fever (4).  | 23                   | 0.15             | Leaf juice is taken twice a day to cure cough and asthma. Dried powdered leaves (4 to 5 g) are prescribed for treating malarial fever. Leaf juice is used to purify blood.  |

|   | Table 2 — Uses                                     | or cum                | omedicinal plants of Lahaul valley,   | Timaciai  | i radesii, i   | ndia (Conta.)   |
|---|--|-----------------------|---|---|----------------|---|
| Plant name<br>(Voucher No.) and<br>family   | Local<br>name                                      | Plant<br>part<br>used | Diseases treated  | $\begin{array}{c} Total \\ citations \\ (\Sigma U) \end{array}$ | Use value (UV) | e Mode of usage   |
| Allium stracheyi<br>Baker <sup>b</sup> (PLP 40),<br>Amaryllidaceae                      | Kochay,<br>Gyamen                                  | Bb,<br>Lf             | Edible (30).  | 30  | 0.20           | Bulbs and leaves are eaten as vegetable.  |
| Anaphalis busua<br>(BuchHam.) DC.<br>(PLP 70),<br>Compositae                            | Prathog  | AP                    | Antibacterial (4); prevent<br>bleeding (5); antidote against<br>poisons (6); treat epidemic fever<br>(4) and glandular diseases (2).  | 21  | 0.14           | Leaf paste is used to heal wound<br>Dried powdered aerial plant parts<br>are used to treat fever and<br>glandular diseases.   |
| Androsace<br>sarmentosa Wall.<br>(PLP 77),<br>Primulaceae                               | Thoris   | WP                    | Treat tumors (5), inflammation (3), fever (5), wounds (6) and reduces excess serous fluid (3).  | 22  | 0.15           | Dried powdered whole plant is used.   |
| Angelica glauca<br>Edgew. <sup>a,b</sup><br>(PLP 42),<br>Apiaceae                       | Chaura, Chonra                                     | Rt                    | Cure debility (6), joint problems (5), bronchitis (7), dysentery (6), menorrhea (6), stomach disorders (19) and vomiting (5).   | 54  | 0.36           | Dried powdered roots (3 g) along with lukewarm water are taken orally to cure gastric troubles, bronchitis, menorrhea and vomiting. Roots are ground, mixed with clarified butter in 2:1 ratio, heated and applied externally on joints to cure pain and swelling. Roots are used as a flavoring agent in various cuisines.   |
| Anthemis cotula L.<br>(PLP 71), Composita   | -<br>ne  | WP                    | Treat piles (26).   | 26  | 0.17           | Poultice of the whole plant is used.  |
| A <i>renaria festucoides</i><br>Benth. (PLP 78),<br>Caryophyllaceae                     | -  | AP                    | Expectorant (5); cure lung disorders (8).   | 13  | 0.09           | Dried powdered aerial plant parts are used.   |
| Arnebia euchroma<br>(Royle)<br>I.M. Johnst. <sup>a,b</sup><br>(PLP 15),<br>Boraginaceae | Ratanjot,<br>Khomig                                | Rt                    | Antiseptic (6), purify blood (7), abortifacient (6), hair tonic (18), regulate blood pressure (8); cure cough (8), cold (9), cuts (5), wounds (5), backache (10) and headache (7).  | 89  | 0.59           | Dried powdered roots are used to<br>treat cough and cold. Root paste<br>used to heal cuts and wounds.<br>Roots are used with mustard oil t<br>prevent dandruff.   |
| Artemisia gmelinii<br>Weber ex Stechm.<br>(PLP 52/53),<br>Compositae                    | Nurcha,<br>Karkatang                               | Lf                    | Carminative (7) and vermifuge (10).   | 17  | 0.11           | Dried powdered leaves are used.   |
| Artemisia<br>maritima L.<br>(PLP 54),<br>Compositae                                     | Seski,<br>Nyurcha,<br>Garpeg,<br>Nyurchi,<br>Sensi | WP                    | Anthelmintic (8), antiseptic (6), blood purifier (9), tonic (5); remove abdominal parasites and intestinal worms (4); cure cuts (8), wounds (8), cough (6), joint pain (5), gastric disorders (5), fever (6), stomachache (5) and asthma (7). | 82  | 0.55           | Ash of burnt leaves is used to remove worms. Dried powdered roots along with water are given twice a day to asthma patients. Whole plant paste is applied on cuts and wounds. Decoction of leaves is used to treat cough and fever. Dried powdered aerial plan parts are used to expel intestinal worms. Juice of fresh roots is taken orally to cure stomach pain Dried powdered seeds are taken twice a day to cure joint pain. |

| Plant name   | Local                         | Plant        | Diseases treated   | Total                  | Use valu | e Mode of usage   |
|--|-------------------------------|--------------|--|------------------------|----------|---|
| (Voucher No.) and family   | name                          | part<br>used |  | citations $(\Sigma U)$ | (UV)     |   |
| Asparagus filicinus<br>BuchHam. ex<br>D.Don (PLP 7),<br>Asparagaceae                         | Satavar                       | Rt           | Appetizer (8), diuretic (5), aphrodisiac (11), laxative (7), astringent (3); treat diabetes (4), diarrhea (6), dysentery (6), throat complaints (3) and leprosy (3). Used as demulcent in veterinary medicines (5). Also used to increase milk yield in cattle (10). | 71                     | 0.47     | Dried powdered roots are used.  |
| Aster flaccidus Bunge (PLP 76), Compositae   |                               | WP           | Cure cold (16).  | 16                     | 0.11     | Dried powdered whole plant is used.   |
| Astragalus rhizanthus<br>Benth. (PLP 13),<br>Leguminosae                                     | Zomoshing                     | Rt, Lf       | Heart stimulant (5); cure skin diseases (7), gastric and liver disorders (8).  | 20                     | 0.13     | Dried powdered roots and leaves are used.   |
| Bergenia stracheyi<br>(Hook.f. & Thomson)<br>Engl. <sup>a</sup> (PLP 8/44),<br>Saxifragaceae | Silpayi                       | Rt, Lf       | Astringent (6), diuretic (5), antiscorbutic (4), tonic (4); remove kidney stones (10); cure dysentery (6), mouth ulcers (7), cuts and wounds (8).  | 50                     | 0.33     | Raw roots are eaten to cure<br>dysentery. Root paste is used to<br>cure mouth ulcers, cuts and<br>wounds. Dried powdered leaves<br>are used to treat kidney stones.   |
| Brachyactis roylei<br>(DC.) Wendelbo (PLF<br>66), Compositae                                 | Sathi                         | WP           | Anticancerous (7); used to cure rheumatism (8).  | 15                     | 0.10     | Dried powdered whole plant is used.   |
| Cynanthus lobatus<br>Wall. ex Benth. (PLP<br>82), Campanulaceae                              | Lingya                        | WP           | Purgative (6), reduces serous fluid (5); treat flatulence (7).   | 18                     | 0.12     | Dried powdered whole plant is used.   |
| Dactylorhiza<br>hatagirea (D.Don)<br>Soo <sup>a,b</sup> (PLP 27),<br>Orchidaceae             | Salampanja,<br>Hathpanja      | Rh           | Antibiotic (7), aphrodisiac (5), blood purifier (5), expectorant (4), tonic (3); cure wound (4), bone fracture (3), cough (5), cold (5), rheumatism (6), kidney problems (4), leucorrhoea (4) and respiratory problems (3).  | 58                     | 0.39     | Dried powdered rhizomes are used to cure leucorrhoea and impotency. Paste of rhizomes is used to heal wounds. Dried powdered rhizomes of <i>Dactylorhiza hatagirea</i> and <i>Aconitum heterophyllum</i> are used to treat respiratory problems. Paste of rhizome is applied externally to treat bone fracture. |
| Fragaria vesca L.<br>(PLP 10), Rosaceae  | Palla                         | Fr           | Cure earache (6) and nerve inflammation (5).   | 11                     | 0.07     | Fruits are eaten.   |
| Fraxinus<br>xanthoxyloides<br>(G.Don) Wall. ex<br>A.DC. (PLP 57),<br>Oleaceae                | Thrung,<br>Sanjal,<br>Shunu   | Bk           | Cure stomachache (6) and fractured bones (9).  | 15                     | 0.10     | Decoction of bark is used to cure stomachache and fractured bones in both humans and animals.   |
| Geum elatum Wall.<br>ex Hook.f. (PLP 83),<br>Rosaceae  | Jungli<br>Gunnglu,<br>Masreen | Rt           | Astringent (6); cure dysentery (5), diarrhea (5) and wounds (7).   | 23                     | 0.15     | Dried powdered roots are used.  |
| Heracleum lanatum<br>Michx. <sup>a</sup> (PLP 20),<br>Apiaceae                               | Tunak,<br>Tukar,<br>Rasal     | Lf, Rt       | Cure menstrual problems (7), leucoderma (4), piles (5), arthritis (6), toothache (3), liver and gastric complaints (2).  | 27                     | 0.18     | Dried powdered leaves are taken<br>along with milk or water to treat<br>menstrual problems, leucoderma,<br>piles, liver and gastric problems.<br>Root decoction is used externally<br>to treat arthritis. Paste of leaves is<br>used to relieve toothache.  |

| Plant name   | Local                                  | Plant        | Diseases treated   | Total                  | Use value | e Mode of usage  |
|--|--|--------------|--|------------------------|-----------|--|
| (Voucher No.) and family   | name                                   | part<br>used |  | citations $(\Sigma U)$ | (UV)      |  |
| Hippophae salicifolia<br>D.Don (PLP 61),<br>Elaeagnaceae                     | Sarla                                  | Fr           | Blood purifier (10); cure cough (8), fever (5), wounds (8), ulcer and skin disease (5).  | 36                     | 0.24      | Fruit jam is prepared.   |
| Hyssopus officinalis<br>L. <sup>a,b</sup> (PLP 23),<br>Lamiaceae             | Jip-Chi,<br>Chibu                      | AP           | Carminative (6), blood purifier (3), stimulant (5), digestive (3), vermifuge (5); cure cough (4), cold (4), fever (3), toothache (4), nervous disorders (2), wounds (2), muscular rheumatism (3) and stress (3). | 47                     | 0.31      | Dried powdered aerial plant parts are taken with water to cure fever cough, cold, rheumatism and nervous disorders. Decoction is prepared from the aerial parts and is used to cure fever. Paste of leaves and flowers is used to heal wounds. Leaves are chewed to relieve toothache. |
| Juniperus communis<br>L. <sup>a,b</sup> (PLP 26),<br>Cupressaceae            | Petada,<br>Shukpa                      | WP           | Cure impotency (8), skin disorders (8) and boils (8).  | 24                     | 0.16      | Small pieces of the heartwood are placed in an earthen pot and then heated at high temperature so as to extract oil. The oil thus extracted is applied on male genital organs to treat impotency. The oil is also used to treat skin itching, infection and boils.                     |
| Jurinella<br>macrocephala<br>(Royle) Aswal &<br>Goel (PLP 41),<br>Asteraceae | Dhoop                                  | Rt           | Antiseptic (4), colic (3), reduced fever during child birth (5), laxative (6); cure skin eruption (6) and itching (5).   | 29                     | 0.19      | Dried powdered roots are used to relieve constipation. Root decoction is given once in a day to treat fever, cough and cold. Juice extracted from roots is used to treat skin eruptions and itching.   |
| Lactuca macrorhiza<br>(Royle) Hook.f. (PLP<br>38/80), Compositae             | Gonpu                                  | WP           | Treat headache (4), stomachache (5) and jaundice (6).  | 15                     | 0.10      | Dried powdered whole plant is<br>used to cure stomachache. Half<br>teaspoon dried powder of aerial<br>parts is administered daily to treat<br>jaundice and headache.   |
| Lactuca tatarica (L.)<br>C.A.Mey. (PLP 36),<br>Compositae                    | Thonpu                                 | WP           | Treat joint pain (10).   | 10                     | 0.07      | Decoction of whole plant used.   |
| Ligusticum sp. (PLP 63), Apiaceae  |  | Rt           | Reduce inflammation (12) and pain (9).   | 21                     | 0.14      | Dried powdered roots are used.   |
| Meconopsis aculeata<br>Royle (PLP 29),<br>Papaveraceae                       | Chharbongcha,<br>Chharmen              | Lf,<br>Rt    | Aphrodisiac (8), tonic (4); cure backache (6), colic (2), renal pain (3), inflammation (4), disorders of lungs and liver (3).  | 30                     | 0.20      | Dried powdered roots are used as<br>aphrodisiac. Paste of leaves is<br>used to treat inflammation. Dried<br>powdered leaves are used to treat<br>disorders of lungs and liver.   |
| Mentha longifolia (L.)<br>L.ª (PLP 24/35),<br>Lamiaceae                      | Takchi,<br>Marini,<br>Madaen,<br>Chrup | WP           | Antiseptic (8), carminative (4), digestive (5), wormicide (5); heal wounds (5); cure cough (4), cold (4) and gastric pain (8).   | 43                     | 0.29      | Paste prepared from leaves is used to heal wounds. Leaf decoction is used to treat gastric pain. Whole plant decoction is used as carminative. Tea of leaves is prepared to relieve cough and cold.  |
| Myricaria germanica<br>(L.) Desv. (PLP 60),<br>Tamaricaceae                  | Hombuk,<br>Hombug                      | Lf, Sh       | Treat rheumatism (16).   | 16                     | 0.11      | Juice is extracted from shoots and leaves.   |

| Plant name  | Local  | Plant        | Diseases treated  | Total             | Use value | e Mode of usage   |
|---|--|--------------|---|-------------------|-----------|---|
| (Voucher No.) and family  | name   | part<br>used |   | citations<br>(ΣU) | (UV)      |   |
| <i>Nepeta eriostachya</i><br>Benth. (PLP 75),<br>Lamiaceae                        | -  | Sd           | Diuretic (6); treat dysentery (8).  | 14                | 0.09      | Infusion of seeds is used.  |
| <i>Origanum vulgare</i> L. <sup>a</sup><br>(PLP 59/46),<br>Lamiaceae              | Lamay masha,<br>Massow                             | WP           | Antiseptic (6); cure asthma (7), cold (8), gastric disorders (6), rheumatism (5), bronchitis (4), diarrhea (6) and influenza (4).   | 46                | 0.31      | Decoction of whole plant is used  |
| Phlomis bracteosa<br>Royle ex Benth. (PLP<br>59), Lamiaceae                       | Ghasangsan   | AP           | Cure arthritis (4), joint pain (4) and stomach disorders (6).   | 14                | 0.09      | Dried powdered leaves and flowers are used to treat arthritis. Dried powdered aerial plant parts are mixed with dried powdered leaves of <i>Heracleum thomsonii</i> , <i>Mentha longifolia</i> , <i>Thymus linearis</i> and roots of <i>Angelica glauca</i> in equal ratio and administered with lukewarm water to treat stomach disorders. |
| Picrorhiza kurrooa<br>Royle <sup>a,b</sup> (PLP<br>33/39/67),<br>Scrophulariaceae | Karu,<br>Honglen,<br>Kutki                         | WP           | Tonic (7), diuretic (4), laxative (4), hepatoprotective (8), purify blood (5); cure anemia (4), rheumatism (6), asthma (5), cold (5), dyspepsia (6), diarrhea (6), influenza (4), fever (4), jaundice (4) and remove stomach worms (5). | 77                | 0.51      | Decoction of whole plant of <i>Picrorhiza kurrooa</i> and <i>Artemisia maritima</i> is used to remove stomac worms. Smoke of roots is used to cure asthma. Roots decoction is used to cure gastritis, colic pain, rheumatism and jaundice.  |
| Pimpinella<br>diversifolia DC. (PLP<br>14), Apiaceae                              | -  | WP           | Carminative (6); cure stomach disorders (5), cold and cough (5).  | 16                | 0.11      | Dried powdered whole plant is used.   |
| Plantago depressa<br>Willd.) (PLP 56),<br>Plantaginaceae                          | Maran  | Lf           | Cure fever (6), dysentery (8), wounds (6) and piles (5).  | 25                | 0.17      | Leaves paste is used to heal wounds and piles. Dried powdered leaves are used to treat dysentery and fever.   |
| Pleurospermum<br>brunonis Benth. ex<br>C.B.Clarke (PLP 25),<br>Apiaceae           | Nesar  | WP           | Anthelmintic (16).  | 16                | 0.11      | Dried, powdered whole plant is used as a spice and flavoring agent.   |
| Podophyllum<br>hexandrum Royle <sup>a,b</sup><br>(PLP 18),<br>Podophyllaceae      | Bankakri,<br>Omo-shey,<br>Braburchoi,<br>Pindiyali | Rh, Fr       | Purgative (6), vermifuge (6); improve blood circulation (5); treat skin disorders (4), cough (6), asthma (3), tuberculosis (2), diarrhea (6), gastric ulcer (5), cancer (8) and gynecological disorders (9).                            | 60                | 0.40      | Fruits are used to treat constipation. Decoction of rhizome is used to treat asthma.  |
| Polygonatum<br>verticillatum (L.)<br>All. <sup>a,b</sup> (PLP 3),<br>Asparagaceae | Salam-Misri  | Rh           | Appetizer (8), nervine tonic (6); heal wounds (6) and cure kidney problems (7).   | 27                | 0.18      | Eaten as such due to their sweet taste.   |
| Polygonum affine D.<br>Don (PLP 73),<br>Polygonaceae                              | Machruo  | Rt           | Cure cold (7), rheumatism (6) and diarrhea (8).   | 21                | 0.14      | Decoction of roots is used.   |
| Polygonum<br>polystachyum Wall.<br>ex Meisn. (PLP 22),<br>Polygonaceae            | Khabin   | AP           | Cure mouth ulcers (7), acidity (6) and indigestion (6).   | 19                | 0.13      | Aerial plant parts have cooling effect and consumed empty stomach during morning.   |

| Plant name<br>(Voucher No.) and<br>family  | Local<br>name         | Plant<br>part<br>used | Diseases treated  | Total citations (ΣU) | Use valu<br>(UV) | e Mode of usage   |
|--|-----------------------|-----------------------|---|----------------------|------------------|---|
| Potentilla<br>atrosanguinea<br>G.Lodd. ex D.Don<br>(PLP 11), Rosaceae                | Marpu                 | Lf                    | Heal cuts (6) and wounds (6).   | 12                   | 0.08             | Paste of leaves is used.  |
| Prunus jacquemontii<br>Hook.f. (PLP 51),<br>Rosaceae                                 | -                     | Fr                    | Fruits are rich in antioxidants and anthocyanins (16).  | 16                   | 0.11             | Fruits are eaten as such.   |
| Rabdosia rugosa<br>(Wall. ex Benth.)<br>H.Hara (PLP 4),<br>Lamiaceae                 | Maldah                | Lf                    | Cure stomachache (7) and acidity (7).   | 14                   | 0.09             | Decoction of leaves is used.  |
| Rheum webbianum<br>Royle <sup>a.b</sup> (PLP 5/79),<br>Polygonaceae                  | Chukri,<br>Archo      | Rt, Fl,<br>Sd         | Astringent (7), purgative (6), suppress hunger (6); cure stomach disorders (6), indigestion (7), boils (5), wounds (5), kidney stones (6) and urine blockage (6). | 54                   | 0.36             | Roots are eaten as vegetable to<br>suppress hunger. Dried powdered<br>flowers and seeds are used to trea<br>urine blockage, kidney stones and<br>indigestion. Paste of flowers is<br>applied on wounds and boils. |
| Rhodiola heterodonta<br>(Hook. f. &<br>Thomson) Boriss.<br>(PLP 84),<br>Crassulaceae | Churupa               | AP                    | Cure cough (9) and lungs infection (11).  | 20                   | 0.13             | Dried powdered aerial plant parts are used.   |
| <i>Rhododendron<br/>anthopogon</i><br>D. Don <sup>a</sup> (PLP 68),<br>Ericaceae     | Balu,<br>Talisapatara | Fl                    | Cure bronchitis (7), cold (4), cough (4), gonorrhea (3), stomach ailments (2) and reduce pain during child birth (4).   | 24                   | 0.16             | Flowers are boiled in water and taken as a tea.   |
| Salix lindleyana Wall<br>ex Andersson<br>(PLP 12), Salicaceae                        | Chikas                | AP                    | Antipyretic (7).  | 7                    | 0.05             | Dried powdered aerial plant parts are used.   |
| Sambucus wightiana<br>Wall. ex Wight &<br>Arn. (PLP 2),<br>Adoxaceae                 |                       | WP                    | Purgative (6), anti-inflammatory (4), diaphoretic (3), diuretic (5), expectorant (2), hypotensive (2) and cure skin diseases (2).                                 | 24                   | 0.16             | Dried powdered plant is used.   |
| Sasaurrea<br>lappa (Decne.)<br>Sch.Bip. (PLP 21),<br>Compositae                      | Ruta                  | Rt                    | Blood purifier (10); treat chicken pox (5), cough (5), cold (5), fever (6), gastric problems (4), joint pain (4) and stomachache (5).                             | 44                   | 0.29             | Roots are ground and applied on<br>head, chest and feet to relieve<br>fever. Root oil is used to treat<br>joint pain. Dried powdered roots<br>(1 spoon per day) are used to trea<br>stomachache, cough and cold.  |
| Scutellaria prostrata<br>Jacquem. ex Benth.<br>(PLP 43/50),<br>Lamiaceae             | -                     | AP                    | Nerve tonic (4); cure fever (8) and jaundice (5).   | 17                   | 0.11             | Dried powdered aerial plant parts are used.   |
| Sedum ewersii<br>Ledeb. (PLP 1),<br>Crassulaceae                                     | Shrollo               | AP                    | Appetizer (3); cure toothache (6), headache (6), weakness (4) and chest pain (3).   | 22                   | 0.15             | Paste of flowers is applied on<br>forehead to treat headache. Dried<br>powdered leaves and flowers are<br>used to treat chest pain and<br>weakness. Rhizomes are cooked<br>as vegetable to enhance appetite.      |
| Selinum vaginatum<br>C.B. Clarke <sup>b</sup><br>(PLP 86), Apiaceae                  | Matosal               | Rh                    | Nervine sedative (7),<br>dysmenorrheal (8); treat hysteria<br>(6) and skin diseases (7).  | 28                   | 0.19             | Dried powdered roots are used.  |

| Plant name<br>(Voucher No.) and<br>family                              | Local<br>name                 | Plant<br>part<br>used | Diseases treated   | Total citations (ΣU) |      | e Mode of usage   |
|--|-------------------------------|-----------------------|--|----------------------|------|---|
| Senecio graciliflorus<br>(Wall.) DC. (PLP 81),<br>Compositae           | Zerjum                        | WP                    | Antifungal (6); antidote against insect bite (5).  | 11                   | 0.07 | Paste of whole plant is used.   |
| Senecio<br>krascheninnikovii<br>Schischk. (PLP 62),<br>Compositae      | -                             | Fl                    | Antiseptic (8).  | 8                    | 0.05 | Paste of flowers is used.   |
| Tanacetum<br>dolichophyllum<br>(Kitam.) Kitam.<br>(PLP 85), Compositae | Khampa                        | WP                    | Cure headache (7) and bodyache (8).  | 15                   | 0.10 | Dried powdered whole plant is used.   |
| Taraxacum<br>officinale (L.) <sup>a</sup><br>(PLP 72),<br>Compositae   | Paranbala,<br>Quanti          | WP                    | Blood purifier (6), tonic (7), appetizer (8); heal wounds (5), treat headache (4), migraine (4), fever (5), cough (6), stomachache (5), backache (4), joint pain (7), jaundice (5), kidney problems (4), food poisoning (6) and hepatitis (4).                                   | 80                   | 0.53 | Dried powdered roots (5 g) are administered with milk twice a day for one week to treat jaundice. Dried powdered aerial plat parts are taken with milk or water to treat joint pain and kidney problems. Dried powdered flowers along with lukewarm water are used to cure cough and stomachache.   |
| Thalictrum f<br>oetidum L.<br>(PLP 6),<br>Ranunculaceae                | Haichingshah                  | WP                    | Cure fever (5). Also used to repel insects from domestic animals (7).  | 12                   | 0.08 | Decoction of flowers is used to<br>treat fever. Paste of whole plant i<br>applied on the skin of the animals<br>to repel insects.   |
| Thymus linearis<br>Benth. (PLP 34),<br>Lamiaceae                       | Kochi masha                   | FI, Lf                | Antifungal (5), antibacterial (5), tonic (8), heating effect (6); relieves pain during child birth (4), whooping cough (6), toothache (4), skin eruptions (6), reduce excessive bile secretion (5), kill hookworms (4), prevent hair loss (3), stomach and liver complaints (9). | 65                   | 0.43 | For whooping cough, 5 g dried powdered leaves are administered with lukewarm water and black salt. Decoction of leaves is given to relieve pain during child birth. Dried powdered leaves and flowers are applied on teeth to relieve toothache. Dried powdere flowers mixed with <i>Carum carvi</i> seeds in equal proportion and taken after meal (half teaspoon) along with water to improve digestion and strengthen liver. |
| Tussilago farfara L.<br>(PLP 45/55),<br>Compositae                     | Motilab,<br>Thanktum<br>Karfo | Lf                    | Asthma (8), cough (9), chicken 2 pox (5) and skin diseases (5).  | 27                   | 0.18 | Smoke of leaves is given to treat cough and asthma. Crushed leave are used to cure chicken pox and skin diseases.   |

AP: Aerial parts; Bk: Bark; Fl: Flowers; Fr: Fruits; Lf: Leaves; Rh: Rhizome; Rt: Roots; Sh: Shoots; Sd: Seeds; WP: Whole plant a Non-timber forest product's species of H.P., India used commercially

important such as *Arnebia euchroma* (UV=0.59), *Artemisia maritima* (UV=0.55), *Picrorhiza kurrooa* (UV=0.51), *Asparagus filicinus* (UV=0.47), *Podophyllum hexandrum* (UV=0.40), *Dactylorhiza hatagirea* (UV=0.39), *Berginia stracheyi* (UV=0.33), *Hyssopus officinale* (UV=0.31) and *Origanum vulgare* (UV=0.31).

People of Lahaul either use whole plant or different plant parts such as roots, stem, leaves, flowers, fruits, seeds, etc. for crude drug preparation (Fig. 4). The methods of usage of these plant parts vary according to the type of the ailment. The methods of crude drug preparation are diverse such as plants can be used by grinding, drying, as a decoction, poultice or eaten as

<sup>&</sup>lt;sup>b</sup>Threatened medicinal plants of H.P., India.

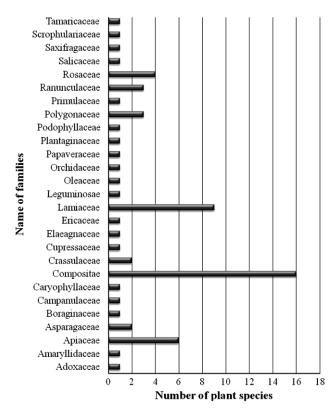


Fig. 3 — Representation of the the number of plants contributed by different families at the study site

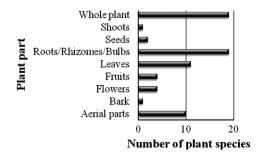


Fig. 4 — Representation of the number of plants and their parts used for treating various diseases

vegetable. Most commonly, plants or their parts are utilized by grinding along with other ingredients like honey, carom seeds, clarified butter, milk, etc.

## **Factor informant consensus**

The diseases were classified into 33 different categories (Table 3). The maximum number of species (33) was used to treat gastrointestinal disorders, followed by respiratory disorders (32), fever (17), bacterial infections (16), circulatory disorders (16), physical pain (16), skeleto-muscular disorders (16) and wounds (14). Many informants agreed for usage of plants to treat bleeding (F<sub>ic</sub>=1),

| Table 3 — Categories of disea consensus                                   |                      | r informan    | t        |
|---|----------------------|---------------|----------|
| Disease category/Medicinal properties                                     | No. of plant species | Use citations | $F_{ic}$ |
| Antibacterial or antifungal or antiseptic                                 | 16                   | 88            | 0.83     |
| Antiscorbutic   | 1                    | 4             | 1.00     |
| Bleeding  | 1                    | 5             | 1.00     |
| Chicken pox   | 2                    | 10            | 0.89     |
| Circulatory (anaemia, blood purifier, blood pressure)                     | 16                   | 96            | 0.84     |
| Colic   | 2                    | 5             | 0.75     |
| Cuts or wounds  | 14                   | 100           | 0.87     |
| Dermatological  | 11                   | 72            | 0.86     |
| Diabetes  | 1                    | 4             | 1.00     |
| Fever   | 17                   | 92            | 0.82     |
| Gastrointestinal (appetizer,  | 33                   | 358           | 0.91     |
| constipation, diarrhea, dysentery, ulcers, piles)                         |                      |               |          |
| Glandular diseases  | 3                    | 7             | 0.67     |
| Gynecological disorders   | 6                    | 40            | 0.87     |
| Hairloss  | 2                    | 21            | 0.95     |
| Impotency   | 4                    | 42            | 0.93     |
| Inflammation  | 6                    | 33            | 0.84     |
| Insect repellent  | 2                    | 10            | 0.89     |
| Intestinal infection  | 1                    | 4             | 1.00     |
| Leprosy   | 1                    | 3             | 1.00     |
| Liver complaints (hepatitis, jaundice)                                    | 11                   | 65            | 0.84     |
| Lungs disorders   | 3                    | 22            | 0.90     |
| Nervous disorders   | 4                    | 19            | 0.83     |
| Physical pain (backache, headache, earache, toothache, chest pain)        | 16                   | 137           | 0.89     |
| Poisoning   | 3                    | 14            | 0.85     |
| Respiratory (asthma, cold, cough, influenza, bronchitis, lungs disorders) | 32                   | 244           | 0.87     |
| Serous fluid secretion  | 2                    | 8             | 0.86     |
| Skeleto-muscular (arthritis, bone fracture, joint problem)                | 16                   | 111           | 0.86     |
| Stress  | 2                    | 9             | 0.87     |
| Tonic   | 8                    | 46            | 0.84     |
| Tumor or cancer   | 3                    | 20            | 0.89     |
| Urological (Diuretic, kidney disorders)                                   | 11                   | 65            | 0.84     |
| Weakness  | 2                    | 10            | 0.89     |
| Worms of stomach and intestine  | 9                    | 67            | 0.88     |
|   |                      |               |          |

diabetes ( $F_{ic}$ =1), intestinal infection ( $F_{ic}$ =1), leprosy ( $F_{ic}$ =1), gastrointestinal disorders ( $F_{ic}$ =0.91), lungs disorders ( $F_{ic}$ =0.89), tumor ( $F_{ic}$ =0.89), weakness ( $F_{ic}$ =0.89), chicken pox ( $F_{ic}$ =0.89), physical pain ( $F_{ic}$ =0.89), stomach and intestine worms ( $F_{ic}$ =0.88), respiratory disorders ( $F_{ic}$ =0.87) and stress ( $F_{ic}$ =0.87).

### Fidelity level

The fidelity level ranged from 8 to 100%. Plant species with maximum fidelity level (100%) such as Senecio krascheninnikovii possess antimicrobial properties, Salix lindleyana used to cure fever, Tanacetum dolichophyllum for physical pain, polystachyum Polygonum for gastrointestinal disorders, Lactuca tatarica and Myricaria germanic for skeleto-muscular disorders and Pleurospermum brunonis used as wormicide. People of Lahaul use Juniperus communis (Fl=66.67%) for curing dermatological problems and Thalictrum foetidum (Fl=58.33%) as insect repellent. Lactuca macrorhiza with 40% fidelity level was used against liver complaints. Senecio graciliflorus (Fl=45.45%) was used against poisoning. Tussilago farfara (Fl=62.96%) was effective against respiratory disorders (Table 4). Maximum number of plants was used to treat gastrointestinal disorders followed by respiratory disorders, fever, bacterial infections, circulatory disorders, physical pain, skeleto-muscular disorders and wounds (Fig. 5).

| Table 4 — Fidelity level (Fl%) of some important plants for |  |
|---|--|
| treating various ailments                                   |  |

| Ailments   | Important plants             | Fl (%)   |
|--|------------------------------|----------|
| Antibacterial or antifungal or antiseptic  | Senecio<br>krascheninnikovii | 100.00   |
|  | Senecio graciliflorus        | 54.54    |
| Antiscorbutic  | Bergenia stracheyi           | 8.00     |
| Chicken pox  | Tussilago farfara            | 18.52    |
|  | Sasaurrea lappa              | 11.36    |
| Circulatory (anaemia,  | Hippophae salicifolia        | 27.78    |
| blood purifier,<br>blood pressure, bleeding)   | Sasaurrea lappa              | 22.72    |
| blood pressure, bleeding)  | Arnebia euchroma             | 16.85    |
| Colic  | Jurinella macrocephala       | 10.34    |
| Cuts or wounds   | Bergenia stracheyi           | 16.00    |
|  | Potentilla atrosanguinea     | 12.00    |
|  | Geum elatum                  | 30.43    |
|  | Plantago depressa            | 24.00    |
| Dermatological   | Juniperus communis           | 66.67    |
|  | Jurinella macrocephala       | 37.93    |
|  | Astragalus rhizanthus        | 35.00    |
| Fever  | Salix lindleyana             | 100.00   |
|  | Scutellaria prostrate        | 47.06    |
| Gastrointestinal (appetizer, acidity, constipation, diarrhea, dysentery, indigestion, piles, ulcers) | Polygonum<br>polystachyum    | 100.00   |
|  |                              | (Contd.) |

|  | (Fl%) of some important plan<br>ous ailments ( <i>Contd</i> .) | nts for |
|--|--|---------|
| Ailments   | Important plants   | Fl (%)  |
|  | Pimpinella diversifolia  | 68.75   |
|  | Angelica glauca  | 55.55   |
|  | Geum elatum  | 43.48   |
|  | Asparagus filicinus  | 38.03   |
| Gynecological  | Juniperus communis   | 33.00   |
| disorders  | Rhododendron anthopogon  | 17.00   |
|  | Podophyllum hexandrum  | 15.00   |
| Hairloss   | Arnebia euchroma   | 20.22   |
| Impotency  | Juniperus communis   | 33.33   |
|  | Asparagus filicinus  | 29.58   |
| Inflammation   | Ligusticum sp.   | 57.14   |
|  | Fragaria vesca   | 45.45   |
| Insect repellent   | Thalictrum foetidum  | 58.33   |
| Liver complaints   | Lactuca macrorhiza   | 40.00   |
| (hepatitis, jaundice)  | Scutellaria prostrate  | 29.41   |
|  | Aconitum rotundifolium   | 14.28   |
| Physical pain (backache,   | Tanacetum  | 100.00  |
| headache, earache,<br>toothache, chest pain)                     | dolichophyllum   |         |
| , ,  | Sedum ewersii  | 68.18   |
|  | Lactuca macrorhiza   | 60.00   |
| Poisoning  | Senecio graciliflorus  | 45.45   |
|  | Anaphalis busua  | 28.57   |
| Respiratory (asthma, cold,                                       | Tussilago farfara  | 62.96   |
| cough, influenza, bronchitis,                                    | Origanum vulgare   | 32.61   |
| lungs disorders)   | Ajuga bracteosa  | 21.74   |
| Serous fluid secretion   | Cynanthus lobatus  | 27.78   |
|  | Androsace sarmentosa   | 13.64   |
| Skeleto-muscular<br>(arthritis, bone fracture,<br>joint problem) | Lactuca tatarica   | 100.00  |
|  | Myricaria germanica  | 100.00  |
|  | Fraxinus xanthoxyloides  | 60.00   |
|  | Brachyactis roylei   | 53.33   |
| Stress   | Selinum vaginatum  | 21.43   |
| Tumor or cancer  | Brachyactis roylei   | 46.67   |
|  | Androsace sarmentosa   | 22.72   |
| Urological (Diuretic,  | Nepeta eriostachya   | 42.85   |
| kidney disorders)  | Polygonatum verticillatum                                      | 25.92   |
|  | Sambucus wightiana   | 20.83   |
| Weakness   | Sedum ewersii  | 18.18   |
|  | Angelica glauca  | 11.11   |
| Worms of stomach and intestine                                   | Pleurospermum<br>brunonis                                      | 100.00  |
| mestine  | Artemisia amelinii   | 58 82   |

Artemisia gmelinii

58.82

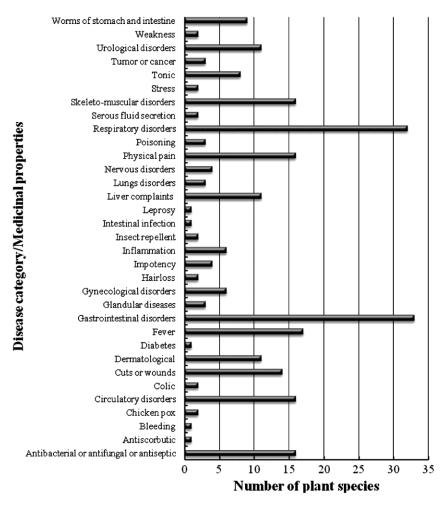


Fig. 5 — Frequency of plant species used for treating various diseases

# **Discussion**

Maximum number of medicinal plants was from the family Compositae (16 plants). It was followed by the families Lamiaceae (9 plants), Apiaceae (6 plants) and plants). Families Rosaceae (4 Acanthaceae, Caesalpiniaceae, Polygonaceae, Ranunculaceae and Rutaceae contributed 3 plant species each. Families namely Asparagaceae and Crassulaceae contributed 2 plant species each. Remaining families contributed single species. Maximum number of plants from these families may be attributed to their wide distribution, abundance and accessibility for their use in the study area. Lamiaceae and Compositae families are the dominant medicinal plant families as reported by Bennett and Prance<sup>11</sup>. The wider usage of plant species from these families might be related to the presence of effective bioactive compounds against diseases<sup>6</sup>.

Species such as Angelica glauca, Arnebia euchroma, Artemisia maritima, Asparagus filicinus, Berginia stracheyi, Origanum after vulgare

Picrorhiza kurrooa, Podophyllum hexandrum, Rheum webbianum, Taraxacum officinale and Thymus linearis are of highest use-value. Arnebia euchroma, locally known as ratanjot/khomig is one of the threatened as well as commercially exploited wild medicinal plant species of Himachal Pradesh. People of Lahaul use dried powdered roots of A. euchroma for curing cough, cold and to heal cuts and wounds. Powdered roots of A. euchroma are also used to remove dandruff from hair. Artemisia maritima plant is used against asthma, cuts, wounds, cough, fever, stomach pain, joint pain and to expel intestinal worms. Taraxacum officinale is also exploited commercially for treating jaundice, joint pain, stomachache and kidney problems. Picrorhiza kurrooa, locally known as karu/honglen/kutki is a threatened and commercially exploited medicinal plant of this region. Decoction of whole plant of P. kurrooa and A. maritima is used to remove stomach worms. Smoke of roots of P. kurrooa is used to cure asthma and decoction is used to treat gastritis, colic pain, rheumatism and jaundice.

The ethnomedicinal plants of Lahaul-Spiti has been studied and the uses of A. maritima have been reported for curing skin boils, stomach pain and joint pain; P. hexandrum for constipation and asthma patients; A. euchroma for cough and dryness in the throat; T. officinale for ulcers, diabetes and liver trouble; T. linearis for indigestion, stomach pain and gastric troubles; A. glauca for swelling and pain<sup>3</sup>. Picrorhiza kurrooa has been reported to cure fever in east Himalayan region<sup>12</sup>. Roots of A. filicinus are used as aphrodisiac and to enhance milk yield in cattle by the local people. Thymus linearis possess antifungal and antibacterial properties and used for stomach and liver complaints, whooping cough, skin eruptions, etc. Podophyllum hexandrum, Angelica glauca and Rheum webbianum are threatened as well as commercially exploited wild medicinal plant species of Himachal Pradesh<sup>13</sup>. Podophyllum hexandrum possess anticancerous properties, whereas A. glauca and R. webbianum are mainly used to cure digestive disorders. Several researchers have reported the use of *P. hexandrum* against constipation<sup>14</sup>; asthma<sup>3</sup>, bloody diarrhoea<sup>15-16</sup> and liver problems<sup>17</sup>. Angelica glauca has been reported for curing pain and swelling of leg joints and feet<sup>3</sup>. Bergenia stracheyi and Origanum vulgare are non timber forest product species of commercial importance in this region. People of Lahaul use B. stracheyi for treating dysentery, mouth ulcers, kidney stones, cuts and wounds and O. vulgare for curing asthma. Berginia strachevi has been reported for curing mouth ulcers and blisters<sup>3</sup>.

people of Lahaul use Senecio krascheninnikovii as antimicrobial agent, Salix lindlevana for fever, Polygonum polystachyum for gastrointestinal disorders, Tanacetum dolichophyllum for physical pain, Lactuca tatarica and Myricaria germanica for skeleto-muscular disorders and Pleurospermum brunonis as wormicide with 100% fidelity. It has been reported that people of Lahaul-Spiti use *Polygonum polystachyum* as a cooling agent to cure ulcers caused by the production of excessive heat in the stomach. The juice extracted from fresh young shoots of Myricaria germanica has been reported to cure joint pains<sup>3</sup>. The leaves and flowers of Pleurospermum brunonis are used to treat skin diseases, stomatitis, small pox, cough and cold in Manali, Himachal Pradesh<sup>18</sup>.

#### **Conclusions**

In this investigation it was found that Lahaul valley is rich in a plenty of medicinal plants that are used by local people and traditional healers to treat a number of diseases. A total of 64 plant species were reported by the people of the area to treat 35 different ailment categories. Maximum plants were belonged to the family Compositae followed by other families such as Lamiaceae, Apiaceae, Rosaceae, Polygonaceae, Ranunculaceae, Asparagaceae and Crassulaceae. Maximum plants were reported to cure gastrointestinal and respiratory disorders signifying the occurrence of these two disease categories in the study area. As per use-value, the most important medicinal plants were Angelica glauca, Arnebia euchroma, Artemisia maritima, Asparagus filicinus, Berginia stracheyi, Origanum vulgare, Picrorhiza kurrooa, Podophyllum hexandrum, Rheum webbianum, Taraxacum officinale, and Thymus linearis. Further phytochemical and pharmacological research should be done in these plant species which can potentially lead to new drug discovery.

# **Funding**

This work was supported by Indian Council of Agricultural Research, New Delhi (Grant No. ICAR-214-37) for funding.

## **Conflict of interest**

The authors declare no conflict of interest.

## **Author Contributions**

MT, PKS and RKA conceptualized the study. MT, PKS, RDP and HG conducted the ethnobotanical survey and analyzed the field data. MT, RKA and PKS drafted the manuscript. All authors have read and approved the final manuscript.

# References

- 1 Chauhan N S, Important medicinal and aromatic plants of Himachal Pradesh, *Indian Forester*, 129 (2003) 979-998.
- Singh V & Chauhan N S, Traditional practices of herbal medicines in the Lahaul valleys, Himachal Himalayas, *Indian J Tradit Know*, 4 (2) (2005) 208-220. http://hdl.handle.net/123456789/30679
- 3 Singh K N, Traditional knowledge on ethnobotanical uses of plant biodiversity: a detailed study from the Indian western Himalaya, *Biodiv Res Conserv*, 28 (2012) 63-77.
- 4 Phillips O, Gentry A H, Reynel C, Wilki P & Gavez-Durand C B, Quantitative ethnobotany and Amazonian conservation, *Conserv Biol*, 8 (1994) 225-248. http://www.jstor.org/stable/2386737
- 5 Heinrich M, Ankli A, Frei B, Weimann C & Sticher O, Medicinal plants in Mexico: healers' consensus and

- cultural importance, *Soc Sci Med*, 47 (1998) 1863-1875. https://doi.org/10.1016/s0277-9536(98)00181-6
- 6 Gazzaneo L R S, Lucena R F P & Albuquerque U P, Knowledge and use of medicinal plants by local specialists in a region of Atlantic forest in the state of Pernambuco (Northeastern Brazil), *J Ethnobiol Ethnomed*, 1 (2005) 9. https://doi.org/10.1186/1746-4269-1-9
- 7 Sharma R, Manhas R K & Magotra R, Ethnoveterinary remedies of diseases among milk yielding animals in Kathua, Jammu and Kashmir, India, *J Ethnopharmacol*, 141(1) (2012) 265-272. https://doi.org/10.1016/j.jep.2012.02.027
- 8 Musa M S, Abdelrasool F E, Elsheikh E A, Ahmed L A M N, Mahmoud A L E, et al., Ethnobotanical study of medicinal plants in the Blue Nile State, South-eastern Sudan, J Med Plants Res, 5 (2011) 4287-4297.
- 9 Friedman J, Yaniv Z, Dafni A & Palewitch D, A preliminary classification of the healing potential of medicinal plants, based on a rational analysis of an ethnopharmacological field survey among Bedouins in the Negev desert, Israel, *J Ethnopharmacol*, 16 (1986) 275-287. https://doi.org/10.1016/0378-8741(86)90094-2
- Bhatia H, Sharma Y P, Manhas R K & Kumar K, Ethnomedicinal plants used by the villagers of district Udhampur, J & K, India, *J Ethnopharmocol*, 151(2) (2014) 1005-1018. https://doi.org/10.1016/j.jep.2013.12.017
- Bennett B C & Prance G T, Introduced plants in the indigenous pharmacopeia of Northern South America, *Econ Bot*, 54 (2000) 90-102. https://doi.org/10.1007/BF02866603

- 12 Kala C P, Ethnomedicinal botany of the Apatani in the Eastern Himalayan region of India, *J Ethnobiol Ethnomed*, 1 (2005) 11. https://doi.org/10.1186/1746-4269-1-11
- 13 Thakur M, Asrani R K & Thakur S, Sharma P K, Patil R D, Lal B & Om Parkash, Observations on traditional usage of ethnomedicinal plants in humans and animals of Kangra and Chamba districts of Himachal Pradesh in North-Western Himalaya, India, *J Ethnopharmacol*, 191 (2016) 280-300. https://doi.org/10.1016/j.jep.2016.06.033
- 14 Sood S K, Nath R & Kalia D C, Ethnobotany of cold desert tribes of Lahaul-Spiti (N.W. Himalaya). Deep Publication, New Delhi, India, 2001.
- 15 Kala C P, Status and conservation of rare and endangered medicinal plants in the Indian trans-Himalaya, *Bio Cons*, 93 (2000) 371-379. https://doi.org/10.1016/S0006-3207 (99)00128-7
- 16 Kala C P & Manjrekar N, Ethno-medicobotany of Indian Trans-Himalaya: a case study from Spiti, *J Eco Tax Bot*, 23(1) (1999) 177-183.
- 17 Sharma P K, Chauhan N S & Lal B, Observations on the traditional phytotherapy among the inhabitants of Parvati valley in western Himalaya, India, *J Ethnopharmacol*, 92 (2004) 167-176. https://doi.org/10.1016/j.jep.2003.12.018
- 18 Boktapa N R & Sharma A K, Wild medicinal plants used by local communities of Manali, Himachal Pradesh, India, Ethnobot Leaflets, 14 (2010) 259-267.